





Hypertension Control Change Package for Clinicians

A MILLION HEARTS® ACTION GUIDE

Acknowledgments and Contributors

We would like to extend special thanks to the following individuals for their assistance in the development or review of this document:

Centers for Disease Control and Prevention

Barbara Bowman, PhD Kathryn Foti, MPH Mary G. George, MD, MSPH, FACS, FAHA Judy Hannan, RN, MPH Amy Heldman, MPH Rikita Merai, MPH* Jessica Spraggins, MPH Hilary K. Wall, MPH* Janet Wright, MD, FACC Sara Zeigler, MPA

Hager Sharp

E. Lauren Sogor, MPH

Robert Wood Johnson Foundation Clinical Scholars Program at Yale University

Brita Roy, MD, MPH, MS*

TMIT Consulting, LLC

Jerome A. Osheroff, MD, FACP, FACMI*

* Denotes change package preparers

We would like to extend special thanks to the following organizations for their willingness to share tools and resources and provide feedback on the change package:

American Medical Group Foundation Clinical Decision Support Collaborative for Performance Improvement Health Center Network of New York Institute for Healthcare Improvement Kaiser Permanente Northern California New York City Department of Health and Mental Hygiene Primary Care Information Project Redwood Community Health Coalition Washington State Department of Health

For More Information

Hilary K. Wall, MPH Division for Heart Disease and Stroke Prevention Centers for Disease Control and Prevention *hwall@cdc.gov*

Suggested Citation

Centers for Disease Control and Prevention. *Hypertension Control Change Package for Clinicians*. Atlanta, GA: Centers for Disease Control and Prevention, US Dept of Health and Human Services; 2015.

Website addresses of nonfederal organizations are provided solely as a service to readers. Provision of an address does not constitute an endorsement for this organization by CDC or the federal government, and none should be inferred. CDC is not responsible for the content of other organizations' web pages.

Contents

About the Hypertension Control Change Package. 1 Figure 1. Hypertension Control Change Package Focus Areas 1	
How to Use the Hypertension Control Change Package 2 Figure 2. Institute for Healthcare Improvement Model for Improvement. 2	
How to Measure Quality Improvement Efforts	
Additional Resources	ŀ
Change Package for Clinicians. 4 Table 1. Hypertension Control Change Package—Key Foundations 4 Table 2. Hypertension Control Change Package—Population Health Management 7 Table 3. Hypertension Control Change Package—Individual Patient Supports 8	ļ ,
Hypertension Control Case Studies)
References)
Appendix A: Kaiser Permanente Cardiovascular Physician Champion Role Description	
Appendix B: Redwood Community Health Coalition Hypertension Recall Instructions	ŀ
Acronyms	

About the Hypertension Control Change Package

The Hypertension Control Change Package for Clinicians (HCCP) presents a listing of process improvements that ambulatory clinical settings can implement as they seek optimal hypertension (HTN) control. It is composed of change concepts, change ideas, evidence- or practicebased tools and resources. Change concepts are general notions that are useful in the development of more specific ideas for changes that lead to improvement. Change ideas are actionable, specific ideas for changing a process. Change ideas can be rapidly tested on a small scale to determine whether they result in improvements in the local environment. With each change idea the HCCP lists evidence- or practice-based **tools** and resources that can be adapted or adopted in a healthcare setting to improve HTN control.

While the science behind cardiovascular risk reduction is continually evolving, there is strong evidence that a systematic approach to HTN management can significantly improve HTN-related care processes and outcomes.

While the science behind cardiovascular risk reduction is continually evolving, there is strong evidence that a systematic approach to HTN management can significantly improve HTN-related care processes and outcomes. The purpose of the HCCP is to help healthcare practices put systems in place to care for patients with HTN more efficiently and effectively. The HCCP is broken down into three main focus areas (Figure 1):

Figure 1. Hypertension Control Change Package Focus Areas



0-

How to Use the Hypertension Control Change Package

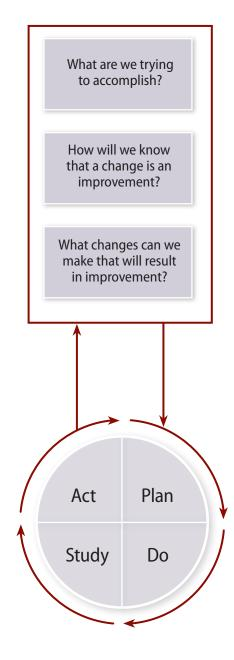
The HCCP is meant to serve as a menu of options from which practices can select specific interventions to improve HTN control. We do not recommend that any practice attempt to implement all of the interventions at once nor is it likely that all interventions will be applicable to your clinical setting.

Start by bringing together a team of physicians, pharmacists, nurses, medical assistants, and administration to discuss the aspects of HTN control that are most in need of improvement. The team can then select corresponding interventions from the HCCP that best address those issues.

In Figure 2 you will find the Institute for Healthcare Improvement's (IHI's) Model for Improvement.¹ The model suggests posing three questions:

- 1. What are we trying to accomplish?
- 2. How will we know that a change is an improvement?
- 3. What changes can we make that will result in improvement?

The answers will point you to your quality improvement objectives and related metrics, and you can choose strategies from the HCCP that have been shown to result in improvement. Figure 2. Institute for Healthcare Improvement Model for Improvement



Read through Tables 1, 2, and 3 for a list of change concepts and ideas that clinicians and practices have successfully implemented to improve HTN control for their patient population, and then take a look at the Hypertension Control Case Studies. Each change concept and idea is paired with tools and resources suggested by experts in the field who have successfully used them. See the Acknowledgements and Contributors section (inside cover) for content contributors.

Key Foundations (Table 1) offers ways to establish practice foundations for effective HTN control efforts and is likely the best place on which to focus initial quality improvement efforts. These include identifying a champion to provide leadership on focused quality improvement efforts and making HTN a practice priority.

Population Health Management

(Table 2) presents population management tools and approaches to proactively monitor and manage HTN practice-wide. This includes clinician-driven treatment protocols and using practice data to drive improvement.

- Individual Patient Supports (Table 3) lists ways that practices can leverage all care steps to better manage HTN for individual patients. These supports span the patient care spectrum, including pre-visit patient outreach, check-in opportunities, interactions during the visit, checkout, and after-visit reinforcement.
- Hypertension Control Case Studies (page 12) illustrate how practices have successfully used systematic approaches and tools to achieve exemplary levels of HTN control.

The tools contained in the HCCP have been used in the field over the past several years to systematize and improve HTN management; consequently, some clinical details in the tools may reflect treatment and management decisions that differ from your practice. But the tools can be adapted by filtering in the evidence, practicespecific patient population characteristics, and patient-specific needs. Because the science behind HTN control is ever-changing, the HCCP will be periodically updated.

Once you have selected a change idea to implement, work through a Plan-Do-Study-Act (PDSA) cycle (*http://bit.ly/1H1VEA3*) with a small number of patients, that is, a "small test of change" to test the change idea in your clinical setting.

How to Measure Quality Improvement Efforts

It is essential to monitor and measure quality improvement efforts—both outcomes and processes. Overall outcomes such as improved HTN control are important to measure, but process measures, such as the percentage of newly diagnosed patients with HTN who are brought back for a follow-up visit within a designated period of time, can provide much-needed feedback on whether or not interventions are being successfully carried out. Begin by reviewing small numbers of patient records or have discussions with clinical staff to identify potential barriers to implementation. These small tests of change should be used to assess the implementation of interventions and make needed refinements before spreading the work to a larger scale.

Additional Resources

You may find it useful to start with the Ambulatory Health IT-enabled Quality Improvement Worksheet (*http://bit.ly/1KB3Xny*) available from the Health and Human Services (HHS) Office of the National Coordinator for Health Information Technology (ONC). This worksheet, or a similar framework, can help document current information flows throughout the patient's office experience and beyond. You can use the HCCP to find evidence-based enhancements for the areas where you have noticed improvement is needed.

The IHI website has a number of quality improvement tools that support its Model for Improvement (Figure 2) including the Improvement Project Planning Form (*http://bit.ly/1lhzWZ7*) to help teams think systematically about their improvement project and the PDSA Worksheet for Testing Change (*http://bit.ly/1KMP7rq*), which walks the user through documenting a test of change. These resources may be helpful for planning, assigning responsibilities, and carrying out small tests of change for improving HTN control.

The Healthcare Information and Management Systems Society (HIMSS) publishes a guidebook series (http://bit.ly/1dOb260) on improving care delivery and outcomes with clinical decision support (CDS).^{2,3} These guidebooks can help you apply the CDS Five Rights framework to ensure that all the right people (including patients) get the right information in the right formats via the right channels at the right times to optimize health-related decisions and actions. The guidebooks help health care practices and their partners set up programs that reliably deliver outcomeimproving CDS interventions. They also provide detailed guidance on successfully developing, launching, and monitoring such interventions so that all stakeholders benefit.

Table 1. Hypertension Control Change Package—Key Foundations		
Change Concepts	Change Ideas	Tools and Resources
Make HTN Control a Practice Priority	Designate an HTN Champion in the practice	Kaiser Permanente. Cardiovascular Physician Champion Role Description: see Appendix A.
	Ensure care team engagement in HTN control	• Washington State Department of Health. Improving the Screening, Prevention, and Management of Hypertension—An Implementation Tool for Clinic Practice Teams: Expanding Roles for Primary Care Team Members in Working with Patients with HTN (pp. 45-47): http://bit.ly/ZGoe6e
		 Guide to Community Preventive Services. Cardiovascular. Cardiovascular Disease Prevention and Control: Team-based care to improve blood pressure control: http://bit.ly/1xVEZGh
		 American Medical Group Foundation. Provider Toolkit to Improve Hypertension Control. All Team Members Trained in Importance of BP Goals and Metrics: http://bit.ly/1wcRKx6*
	Provide BP checks without appointment or co-pay	Kaiser Permanente. Walk-in Medical Assistant Blood Pressure Check Protocol: http://bit.ly/ZGoySr*

Change Package for Clinicians

Table 1. Hypertension Control Change Package—Key Foundations (continued)		
Change Concepts	Change Ideas	Tools and Resources
Implement a Policy and Process to Address BP for Every Patient with HTN at Every Visit	Develop HTN control policy and procedures	 American Medical Group Foundation. Provider Toolkit to Improvement Hypertension Control. BP Addressed for Every Hypertension Patient at Every Primary Care or Cardiology Visit: http://bit.ly/1zdx7Vh* Kaiser Permanente. Blood Pressure Check Visit Policy and Procedure: http://bit.ly/1nqETWj*
	Leverage local Patient Centered Medical Home (PCMH) activities to help drive comprehensive approach to HTN management	• Washington State Department of Health. Improving the Screening, Prevention, and Management of Hypertension—An Implementation Tool for Clinic Practice Teams: PCMH Change Concepts, Ideas, and Resources (pp. 18-33): http://bit.ly/ZGoe6e
	Develop a flowchart for how hypertensive patients will be proactively tracked and managed	 Health Resources and Services Administration. Implementation: Hypertension Control: Critical Pathway for HTN control (Figure 3.1): http://1.usa.gov/1sunmf3 Institute for Healthcare Improvement. Planned Care Visit Workflow (can be adapted for BP control): http://bit.ly/1xVTHxf
Train and Evaluate Direct Care Staff on Accurate BP Measurement and Recording	Provide guidance on measuring BP accurately	 Sharp Rees-Stealy Medical Group. Checking Blood Pressures Nursing Competency: http://bit.ly/1ty6uaN* Colorado Springs Health Partners. Correct Blood Pressure Measurement Technique Handout: http://bit.ly/1sN0OHR* Park Nicollet. Standard Work Form, Blood Pressure Measurement in the Clinic: http://bit.ly/1rBkXv6* Park Nicollet. Standard Work Form, Automatic Omron Blood Pressure Measurement: http://bit.ly/1vj9nek* Cornerstone Health Care. BP Measurement: The Proper Way [Video]: http://bit.ly/1GXBxin Cornerstone Health Care. BP Measurement: The Wrong Way [Video]: http://bit.ly/1ocZOgi HealthPartners. Blood Pressure Accuracy and Variability Quick Reference: http://bit.ly/1wc3wpv*
	Assess adherence to proper BP measurement technique	 Cleveland Clinic. Competency Checklist Blood Pressure Measurement: http://bit.ly/ZwsgxQ* Kaiser Permanente. Blood Pressure Spot Check: http://bit.ly/1qDLGYE* HealthPartners. New Employee Blood Pressure Measurement Initial Competency Checklist: http://bit.ly/1w9vvan* HealthPartners. Quarterly Blood Pressure Auditing Tool: http://bit.ly/1rgemGC*

Table 1. Hypertension Control Change Package—Key Foundations (continued)		
Change Concepts	Change Ideas	Tools and Resources
Systematically Use Evidence-Based HTN Guidelines	Implement HTN guidelines effectively, using the most appropriate information and recommendations	 American College of Cardiology. Perspectives on Hypertension: http://bit.ly/1tOfPvf Centers for Disease Control and Prevention. Elements Associated with Effective Adoption and Use of a Protocol: Insights from Key Stakeholders: http://1.usa.gov/10qGr8R
	Deploy HTN protocols and algorithms	 Centers for Disease Control and Prevention. Evidence-based Treatment Protocols for Improving Blood Pressure Control: http://1.usa.gov/10qGDFk Association of State and Territorial Health Officials. Million Hearts® Success Story. New York Develops Clinical Pathway to Identify and Manage Adult Hypertension: http://bit.ly/ZJvez5
and Treatment Protocols	Overcome treatment inertia	• American Medical Group Association. BP Addressed for Every Hypertension Patient at Every Primary Care or Cardiology Visit: http://bit.ly/1zdx7Vh*
	Manage resistant HTN effectively	 New York City Health and Hospitals Corporation. Adult Hypertension Clinical Practice Guidelines: http://1.usa.gov/1z1qLXY Journal of the American Board of Family Medicine. Resistant Hypertension: http://bit.ly/10qlDx5 Family Practice Notebook. Resistant Hypertension: http://bit.ly/1pEONzs
Equip Direct Care Staff to Facilitate Patient Self-Management	Put a prevention, engagement and self- management program in place [†]	 California Healthcare Foundation. Helping Patients Manage Their Chronic Conditions: http://bit.ly/1tOrpGZ Institute for Healthcare Improvement. Partnering in Self-Management Support: A Toolkit for Clinicians: http://bit.ly/1FJwBiz
	Ensure team is skilled in identifying/promoting patient medication adherence [†]	 Centers for Disease Control and Prevention. Hypertension Control: Action Steps for Clinicians: Actions to Improve Medication Adherence (Table 2): http://1.usa.gov/1rf83CZ American College of Preventative Medicine. Medication Adherence— Improving Health Outcomes: http://bit.ly/1rrMclP New York City Department of Health. Medication Adherence Action Kit: Provider Resources: http://on.nyc.gov/1D2jUex Centers for Disease Control and Prevention. Medication Adherence Education Module: http://1.usa.gov/1kDzTJJ
	Establish a program to support home BP monitoring [†]	 Centers for Disease Control and Prevention. Self-Measured Blood Pressure Monitoring: Action Steps for Clinicians: http://1.usa.gov/1BkUI7b New York City Department of Health. Patient Self-Monitoring of Blood Pressure: A Provider's Guide: http://on.nyc.gov/1sUkJDE

* Source: American Medical Group Foundation's Measure Up/Pressure Down[®] 2013 Provider Toolkit: *www.measureuppressuredown.com/HCProf/Find/provToolkit_find.asp.* ⁺For patient-facing tools, see Table 3. Use all Care Steps as Appropriate to Support Hypertension Control.

Table 2. Hypertension Control Change Package—Population Health Management		
Change Concepts	Change Ideas	Tools and Resources
Use a Registry to Identify, Track, and Manage Patients with HTN	Implement an HTN registry	• American Medical Group Association. Registry Used to Track Hypertension Patients: http://bit.ly/12k9MT1*
	Identify patients with elevated BP yet without an HTN diagnosis; diagnose HTN as appropriate	Health Center Network of New York. Undiagnosed Hypertension Registry: http://bit.ly/1sUmOPG
	Use a defined process for outreach (e.g., via phone, mail, email, text message) to patients with uncontrolled HTN and those otherwise needing	 Redwood Community Health Coalition. Hypertension Recall Instructions: see Appendix B. The Office of the National Coordinator for Health Information Technology. Quality Improvement in a Primary Care Practice: http://bit.ly/1tgdXdO American Heart Association. Heart360. An Online Tool for Patients to Track
	follow-up	and Manage Their Heart Health and Share Information: http://bit.ly/1hVJCWv
Use Clinician- Managed Protocols for Medication Adjustments and Lifestyle Recommendations	Use protocols to cover proactive outreach driven by registry use and respond to patient-submitted home BP readings	 Minnesota Board of Nursing. FAQ: Use of Condition-Specific Protocols: http://bit.ly/1wFw8YD Kaiser Permanente. Protocol for Uncomplicated Hypertension: Registered Nurse Titration of Lisinopril, Hydrochlorothiazide, Atenolol, and Amlodipine: http://bit.ly/1u85SsR UNC Health Care Center. Standing Order: Antihypertensive Initiation and Titration: http://bit.ly/1thJlrE Agency for Healthcare Research and Quality. Blood Pressure Titration Protocol for Diabetes Planned Visit: http://1.usa.gov/1rABLmk Mercy Clinics, Inc. Hypertension Standing Orders: http://bit.ly/1032em6*
Use Practice Data to Drive Improvement	Determine HTN control metrics for the practice	 Washington State Department of Health. Improving the Screening, Prevention, and Management of Hypertension—An Implementation Tool for Clinic Practice Teams: Measurement Worksheet (pp.12-15): http://bit.ly/ZGoe6e Health Center Network of New York. Specifications Hypertension Measures: http://bit.ly/1xErvxU
	Regularly provide a dashboard with BP goals, metrics, and performance	 New York City Department of Health. Provider Dashboards: http://bit.ly/1wFB9Ao New York City Department of Health. John Doe Dashboard: http://bit.ly/1zKuSsx More detailed information: Your Practice Hypertension Panel Summary (http://bit.ly/1z31ADT) and Hypertension Panel Management Patient List (http://bit.ly/1JH8Ng3) Kaiser Permanente—Mid Atlantic States. HTN Report: http://bit.ly/100yB55* Kaiser Permanente—Mid Atlantic States. Quarterly Status Report: http://bit.ly/1wE0AmD* Cleveland Clinic. Physician Quality Report Card: http://bit.ly/1xErHqD*

*Source: American Medical Group Foundation's Measure Up/Pressure Down® 2013 Provider Toolkit: www.measureuppressuredown.com/HCProf/Find/provToolkit_find.asp.

Table 3. Hypertension Control Change Package—Individual Patient Supports		
Change Concepts	Change Ideas	Tools and Resources
Support Patients in HTN Self- Management During Their Routine Daily	Use an online patient portal or other approaches so that patients can access tools, information and practice staff outside face-to-face encounters to address home BP readings and other needs	• The Office of the National Coordinator for Health Information Technology & National Learning Consortium: What is a Patient Portal? <i>http://bit.ly/1zfFK0s</i>
Activities (e.g., not related to any specific visit)	management support provided to patients is helpful in their daily	 Washington State Department of Health. Improving the Screening, Prevention, and Management of Hypertension—An Implementation Tool for Clinic Practice Teams: Key Messages for Health Coaches Working with Patients at Visits and in Follow-up Calls (pp. 48-62): http://bit.ly/ZGoe6e See Table 1, Key Foundations (p. 4-6), for other self-management
Prepare Patients and Care Team Beforehand for Effective HTN Management During Office Visits (e.g., via pre-visit patient outreach and team huddles)	Contact patients to confirm upcoming appointments; instruct them to bring medications, medication list, and home BP readings; tell them to take medications as instructed on day of visit; if possible, instruct them on submitting home BP readings periodically via apps/portal	 Washington State Department of Health. Improving the Screening, Prevention, and Management of Hypertension—An Implementation Tool for Clinic Practice Teams: Key Message #1: Building Trust is Critical (p. 49): http://bit.ly/ZGoe6e See Table 2, Population Health Management (p. 7), for tools on using registries
	Use a flowchart or dashboard with care gaps highlighted to support team huddles	 New York City Department of Health. Hypertension/Dyslipidemia Flow Sheet: http://on.nyc.gov/1thSeBy
	Design workflows and use tools to ensure that indicated orders/actions occur during the visit	Institute for Healthcare Improvement. Partnering in Self-Management Support: A Toolkit for Clinicians: Planned Care Visit Workflow: http://bit.ly/1xVTHxf

Table 3. Hypertension Control Change Package—Individual Patient Supports (continued)		
Change Concepts	Change Ideas	Tools and Resources
	Provide patients with educational materials to help them understand HTN and its implications	 Washington State Department of Health. Know Your Numbers 11x17 poster: http://1.usa.gov/1xErV7J Washington State Department of Health. What's the Big Deal about Controlling My Blood Pressure? 11x17 poster: http://1.usa.gov/1rAS4iV Centers for Disease Control and Prevention. High Blood Pressure Fact Sheet: http://1.usa.gov/1zKKEDL
	Provide patient with tools to support their visit agenda and goal setting	• Washington State Department of Health. Improving the Screening, Prevention, and Management of Hypertension—An Implementation Tool for Clinical Practice Teams: Appendix 2: Bubble Diagram (p. 97): http://bit.ly/ZGoe6e
		Institute for Healthcare Improvement. Action Plan Form: http://bit.ly/100L3BT
Use Each Patient Visit Phase to Optimize HTN		 New York City Department of Health. My Blood Pressure Log: http://bit.ly/1wgTuWo
Management:		Billings Clinic. Blood Pressure Report Card: http://bit.ly/1nTtAWR*
Intake (e.g., check-in, waiting, rooming)		Fletcher Allen Healthcare/University of Vermont. BP at Goal Patient Questionnaire: http://bit.ly/1DCLL55*
rooming)	Measure, document and repeat BP correctly as indicated; flag abnormal readings	• The Office of the National Coordinator for Health Information and Technology. How to Implement EHRs: Clinical Decision Supports (CDS): http://bit.ly/1q4puqE
		• The Office of the National Coordinator for Health Information and Technology. Meaningful Use Case Studies: Improving Blood Pressure Control for Patients with Diabetes in 4 Community Health Centers: http://bit.ly/10CaU3R
		See Table 1, Key Foundations (p. 5), for correct BP measurement technique
	Reconcile medications patient is actually taking with the record's medication list	• Institute for Healthcare Improvement. Medication Reconciliation Form: http://bit.ly/1wgWtOA
		Beth Israel Deaconess Medical Center. EHR Medication Reconciliation Tool [screenshot]: http://bit.ly/1vldMd4

	Table 3. Hypertension Control Change Package—Individual Patient Supports (continued)		
Change Concepts	Change Ideas	Tools and Resources	
	Use documentation templates to help capture key data such as patient treatment goals, barriers to adherence, etc.	 The Office of the National Coordinator for Health Information and Technology. How to Implement EHRs: Clinical Decision Supports (CDS): http://bit.ly/1q4puqE Mercy Clinics, Inc. Morisky Scale: http://bit.ly/1FZJIBI* 	
	Use order sets (e.g., with prompts for med titration; increase compliance via prescribing from patient insurance formulary, using once daily/fixed dose combinations when possible) and standing orders to support evidence based and individualized care	 Institute for Healthcare Improvement. Standing Orders Diabetes Mellitus— Type II (can be adapted for BP control): http://bit.ly/1DCMONL American Medical Group Association. All Patients Not at Goal or with New Hypertension Rx Seen within 30 Days: http://bit.ly/13m2izw* Mercy Clinics, Inc. Hypertension Standing Orders: http://bit.ly/1032em6 	
	Assess individual risk and counsel using motivational interviewing techniques; agree on a shared action plan	American College of Cardiology/American Heart Association. ASCVD Risk Estimator: http://bit.ly/1gAltrh	
Use Each Patient Visit Phase to		• National Heart, Lung, and Blood Institute. Risk Assessment Tool for Estimating Your 10-year Risk of Having a Heart Attack: http://1.usa.gov/1fjDXJK	
Optimize HTN		Mercy Clinics, Inc. 5As Encounter Form: http://bit.ly/104FwKG*	
Management: Provider Encounter (e.g.,		Washington State Department of Health. Improving the Screening, Prevention and Management of Hypertension—An Implementation Tool for Clinic Practice Teams: Appendix 2: Bubble Diagram (p. 97): http://bit.ly/ZGoe6e	
documentation, ordering, patient education/	Support BP self- monitoring: advise on choosing device/cuff size, check device for accuracy, train patient on use, provide BP logs (electronic/ paper/portal)	• Washington State Department of Health. How to Check Your Blood Pressure 8.5x5.5 booklet (English & Spanish): http://1.usa.gov/1nTAImf	
engagement)		New York City Department of Health. Blood Pressure Tracking Card & Action Plan: http://on.nyc.gov/104IBKF	
		• American Heart Association. Heart360. An Online Tool for Patients to Track and Manage Their Heart Health and Share Information: http://bit.ly/1hVJCWv	
		National Heart, Lung, and Blood Institute/Million Hearts [®] . My Blood Pressure Wallet Card: http://1.usa.gov/1nRa74y	
		Arch Health Partners. Blood Pressure Tracking Card: http://bit.ly/10ClxUs*	
	On the patient portal, provide educational materials to support a low- sodium diet and exercise and links to community resources or support groups	 Centers for Disease Control and Prevention/Million Hearts[®]. Healthy Eating and Lifestyle Resource Center: http://1.usa.gov/RnJh9V 	
		 Centers for Disease Control and Prevention. Reducing Sodium in the Diet to Help Control Your Blood Pressure: http://1.usa.gov/1dL2NSW 	
		 National Heart, Lung, and Blood Institute. Your Guide to Lowering Blood Pressure: http://1.usa.gov/1p7tpbF 	
		• New York City Department of Health. Eat and Drink to Lower Blood Pressure: http://on.nyc.gov/1xFS2Lw	
5		 New York City Department of Health. Learn to Read Food Labels: http://on.nyc.gov/1tGlyl2 	

Table 3. Hypertension Control Change Package—Individual Patient Supports (continued)		
Change Concepts	Change Ideas	Tools and Resources
	Support medication adherence by providing clear written and verbal instructions and encouraging patients to use medication reminders	 New York City Department of Health. Medication Adherence Action Kit: http://on.nyc.gov/1D2jUex ScriptYourFuture. Online Tool for Patients to Support Medication Adherence (medication list wallet cards in English and Spanish can be ordered in bulk for free here): http://bit.ly/1zjQBqi Food and Drug Administration. Medicines To Help You: High Blood Pressure: http://1.usa.gov/1wJzllj
Use Each Patient Visit Phase to Optimize HTN Management: Encounter Closing (e.g., checkout)	Provide patients with a written self-management plan, visit summary, and follow-up guidance at the end of each visit	 Mercy Clinics, Inc. 5As Encounter Form: http://bit.ly/104FwKG* The Office of the National Coordinator for Health Information and Technology. Providing Patients in Ambulatory Care Settings with a Clinical Summary of the Office Visit: http://bit.ly/1rDPpoG Sharp Rees-Stealy Medical Group. Patient Participation Handouts-English & Spanish: http://bit.ly/1zjTM17* Institute for Healthcare Improvement. Action Plan Form: http://bit.ly/100L3BT
Follow up to Monitor and Reinforce HTN Management Plans (i.e., after visits)	Assign staff responsibility for managing refill requests by refill protocol	 Trinity Clinic Whitehouse. Automatic Refill Policy Example: http://bit.ly/1wJDviw University of Texas Medical Branch. Adult Primary Care Prescription Refill Guidelines for Ambulatory Services: http://bit.ly/1H2hBOW Minnesota Board of Nursing. FAQ: Use of Condition-Specific Protocols: http://bit.ly/1wFw8YD
	Implement frequent follow-ups (e.g., e-mail, phone calls, text messages) with patients to make sure they are continuing their medication	No tools in the HCCP at this time.
	Set up an automated telephone system for patient monitoring and counseling	No tools in the HCCP at this time.

Source: American Medical Group Foundation's Measure Up/Pressure Down 2013 Provider Toolkit: www.measureuppressuredown.com/HCProf/Find/provToolkit_find.asp.

Hypertension Control Case Studies

Below are case studies illustrating how practices have used systematic approaches, together with specific tools to enhance information flow and workflow, to achieve significant improvements in HTN control. For approaches and tools to replicate these successes, see Tables 1, 2, and 3 in this change package.

Ellsworth Medical Clinic (small practice in Wisconsin)

- ▷ Description of improving BP control approach and tools: http://bit.ly/1LMxdXH
- ▷ Source: ONC How to Implement EHRs: Clinical Decision Supports: http://bit.ly/1zfXFU2

CHC, **Inc**. (community health center in Utah)

- Description of improving BP control for patients with diabetes approach and tools: http://bit.ly/1Kd9wGf
- ▷ Source: ONC How to Implement EHRs: Clinical Decision Supports: http://bit.ly/1zfXFU2

Kaiser Permanente, Southern California

Region (large integrated health network)

- Description of proactive office encounter program: http://1.usa.gov/1DhXSWu
- Source: Agency for Healthcare Research and Quality (AHRQ) Health Care Innovations Exchange: http://1.usa.gov/1v6cBol

Group Health Cooperative (large integrated health network)

- Description of web-facilitated home monitoring and ongoing pharmacist support: http://1.usa.gov/1z4fiGJ
- ▷ Source: AHRQ Health Care Innovations Exchange: http://1.usa.gov/1v6cBol

Denver Health and Hospitals, Veterans Affairs Eastern Colorado Healthcare System, and Kaiser Permanente Colorado

- Description of weekly home monitoring and pharmacist feedback: http://1.usa.gov/1wBO3gM
- Source: AHRQ Health Care Innovations Exchange: http://1.usa.gov/1v6cBol

Department of Veterans Affairs

- Description of approach and tools: Synopsis of Large Multi-year, Multi-city BP Improvement Trial: http://1.usa.gov/1yzk0Hm
- ▷ Source: CDC Science-in-Brief: http://1.usa.gov/1z4hnlT


Million Hearts® Hypertension Control Champions

- Description: Million Hearts® Hypertension Control Challenge, with list of winners and links to overviews of their BP control approaches: http://1.usa.gov/Y9FaS4
- ▷ Source: Million Hearts[®] website: http://1.usa.gov/18vP8CJ

References

- Institute for Healthcare Improvement. The Breakthrough Series: IHI's Collaborative Model for Achieving Breakthrough Improvement. IHI Innovation Series white paper. Boston: Institute for Healthcare Improvement; 2003.
- 2. Osheroff JA, Teich JM, Levick D, et al. *Improving Outcomes with Clinical Decision Support: An Implementer's Guide.* Second Edition. Chicago: HIMSS; 2012.
- Osheroff JA, editor. Improving Medication Use and Outcomes with Clinical Decision Support: A Step-by-Step Guide. Chicago: HIMSS; 2009. (http://ebooks.himss.org/product/ improving-medication-use-outcomes-clinicaldecision-support).

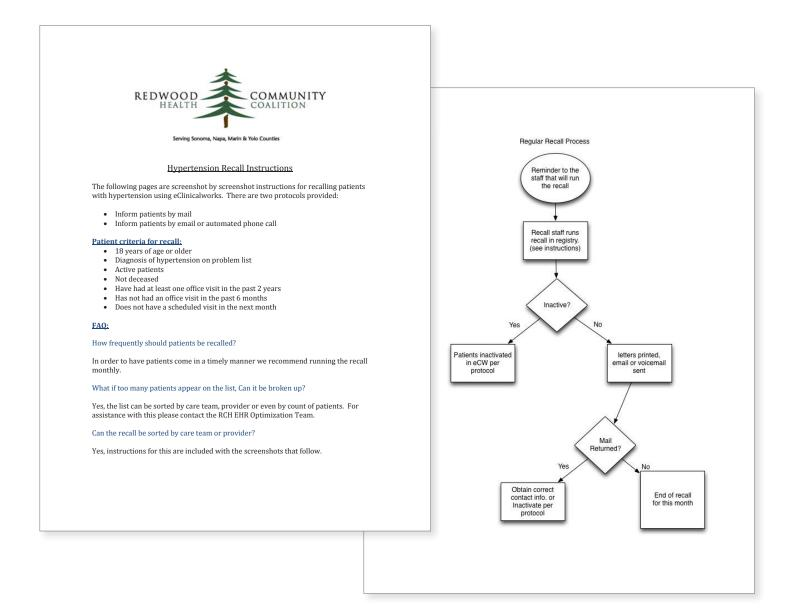
Appendix A: Kaiser Permanente Cardiovascular Physician Champion Role Description



© 2014 Kaiser Permanente

Kaiser Permanente

Appendix B: Redwood Community Health Coalition Hypertension Recall Instructions



Acronyms

AHRQ	Agency for Healthcare Research and Quality
BP	Blood pressure
CDC	Centers for Disease Control and Prevention
CDS	Clinical Decision Support
EHR	Electronic Health Record
HCCP	Hypertension Control Change Package
HHS	Health and Human Services
HIMSS	Healthcare Information and Management Systems Society
HTN	Hypertension
IHI	Institute for Healthcare Improvement
ONC	Office of the National Coordinator for Health Information Technology
PCMH	Patient centered medical home
VA	Department of Veterans Affairs



Million Hearts[®] is a U.S. Department of Health and Human Services initiative that is co-led by the Centers for Disease Control and Prevention and the Centers for Medicare & Medicaid Services, with the goal of preventing one million heart attacks and strokes by 2017.