Merit-Based Incentive Payment System (MIPS): 2017 CMS-Approved Qualified Registries

The Medicare Access and CHIP Reauthorization Act of 2015 (MACRA) streamlined a collection of reporting programs into a single system where Medicare physicians and clinicians have a chance to be rewarded for better care. There are two paths in the Quality Payment Program:

- Merit-based Incentive Payment System (MIPS)
- Advanced Alternative Payment Models (APMs)

Under MIPS, there are four performance categories that will affect your Medicare payments – quality, clinical practice improvement activities (referred to as "improvement activities"), meaningful use of certified EHR technology (referred to as "advancing care information"), and resource use (referred to as "cost").

Using a Qualified Registry for MIPS Data Submission

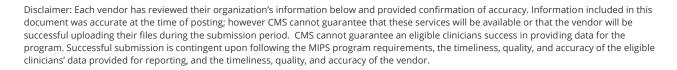
Under MIPS, there are several data submission methods, one of which is Qualified Registries. A qualified registry is a CMS-approved entity that collects clinical data from MIPS eligible clinicians (both individual and groups) and submits it to CMS on their behalf for purposes of MIPS.

The Centers for Medicare & Medicaid Services (CMS) is pleased to announce the qualified registries that will be able to report data (measures and/or activities) for the Quality, Advancing Care Information, and Improvement Activities performance categories, on behalf of individual MIPS eligible clinicians and group (depending on the registry) for MIPS performance periods occurring in 2017. These entities have self-nominated and demonstrated that they meet the applicable requirements outlined by CMS at 42 CFR §414.1400 and in the CY 2017 Quality Payment Program final rule with comment period. Individual MIPS eligible clinicians and groups wishing to submit MIPS data via a qualified registry for performance periods occurring in 2017 are encouraged to review the list below before making a selection. Each of the 2017 qualified registries has provided detailed information, including their contact information, the measures, activities and performance categories they support, services offered, and costs incurred by their clients. Information included in the tables below of the qualified posting is sourced and provided verbatim by the approved qualified registries. The information provided in the tables below does not represent an endorsement by CMS of any particular qualified registry.

For more information on qualified registries, please visit the Quality Payment Program website.



Registry Name	Contact Information	Cost	Reporting Options Supported	Services Offered	Performance Categories Supported	Quality Measures Supported	eCQMs Supported
1+ Physician and Surgeon Quality Analytics and Reporting	Strategic Dynamics Corporation P.O. Box 1518 Palatine, IL 60078	Rates starting at \$100 per year depending on subscription	Individual MIPS eligible clinicians, Groups	The 1+ Physician and Surgeon Quality Analytics and Reporting system by the Strategic Dynamics Corporation offers a sophisticated, easy-to-use web interface for entry of all quality- related data and to serve as an interface with your electronic health record (EHR). We are pleased to offer CMS-compliant reporting on all quality and performance measures. In addition, our interface provides a high level of business intelligence and insight into how your practice performs. Both internal and external benchmarking are offered along with suggestions for improving performance. Subscribers will also have access to a variety of educational tools, lean six sigma quality experts, and quality experts to further hone their performance. Real-time performance data, business intelligence, and CMS- compliant quality reporting are all included as part of your subscription.	Advancing Care Information, Improvement Activities, Quality	All registry eligible quality measures	All available eCQMs



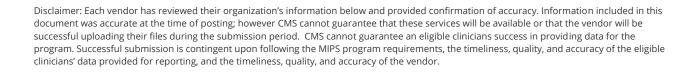


Registry Name	Contact Information	Cost	Reporting Options Supported	Services Offered	Performance Categories Supported	Quality Measures Supported	eCQMs Supported
AAD's DataDerm™	American Academy of Dermatology 930 East Woodfield Rd., Schaumburg, IL 60173 866-503-7546 https://www.aad.org/dataderm	Available to AAD members only: \$295 per eligible clinician, per year	Individual MIPS eligible clinicians, Groups	I. Quality Category: A. Quality performance dashboard: Key features: i. Continuous performance feedback reports. ii. Comparison to registry and national benchmarks (where available) and peer-to-peer comparison. iii. Performance gap analysis iv. Information on Standard practices/ tools to improve performance on supported quality measure B. Electronic submission of measures under quality category C. Manual reporting of quality measures via web tool II. Advancing Care Information (ACI) Category A. Attestation module B. Electronic submission III. Improvement Activity (IA) category A. Attestation module B. Electronic submission C. Optional Practice Improvement Modules, Resources, and Tools	Advancing Care Information, Improvement Activities, Quality	Q046, Q047, Q110, Q111, Q128, Q130, Q131, Q137, Q138, Q205, Q224, Q226, Q265, Q317, Q337, Q358, Q374, Q397, Q402, Q410, Q431, Q440	Q374



Registry Name	Contact Information	Cost	Reporting Options Supported	Services Offered	Performance Categories Supported	Quality Measures Supported	eCQMs Supported
Abeo Quality Registry (AQR)	Abeo Management Corporation 7301 N. State Hwy 161 Suite 136 Irving, TX 75039 888-281-6187 www.abeo.com	Cost range from \$0-\$100 per provider/NPI, per year	Individual MIPS eligible clinicians, Groups	Reporting services are offered only to practice management or billing clients. Services included in the Cost are only those pertaining to the submission of quality data to CMS as it pertains to the QPP program. Additional fees for data entry into the practice management or billing system or for requests for nonstandard services or reports may apply.	Quality	All registry eligible quality measures	Q066, Q305, Q236, Q236, Q238, Q239, Q226, Q112, Q309, Q310, Q113, Q240, Q110, Q111, Q312, Q117, Q163, Q001, Q119, Q204, Q065, Q005, Q008, Q012, Q018, Q019, Q318, Q107, Q009, Q366, Q367, Q143, Q102, Q160, Q134, Q130, Q128, Q192, Q191, Q369, Q370, Q371, Q378, Q374, Q373, Q374, Q373, Q374, Q376, Q377, Q317

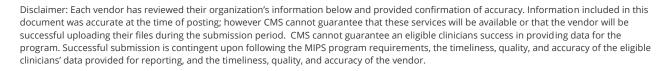
4





Registry Name	Contact Information	Cost	Reporting Options Supported		Services Offered	Performance Categories Supported	Quality Measures Supported	eCQMs Supported
Able Health	50 Hawthorne Street San Francisco, CA 94105 804-537-2253 ablehealth.com	\$199-\$899 per eligible clinician per year (varies based on number of eligible clinicians and frequency of EHR data pull - e.g. quarterly, monthly, and nightly). EHR data extraction fee may apply.	Individual MIPS eligible clinicians, Groups	•	Extracting patient-level EHR data Calculating performance scores on any MIPS quality measure Easily entering data and attesting for IA and ACI performance categories Modeling Composite Performance Score to help estimate financial impact of performance Displaying performance results in clickable dashboard to explore results at the practice, provider, and patient levels Ability to validate measure results against source data for each patient Extracting patient-level EHR Exporting automatically generated performance scorecards for clinicians Data submission to CMS via new Application Programming Interface submission mechanism, enabling continuous data submission and feedback from CMS	Advancing Care Information, Improvement Activities, Quality	All registry eligible quality measures	All available eCQMs







Registry Name	Contact Information	Cost	Reporting Options Supported	Services Offered	Performance Categories Supported	Quality Measures Supported	eCQMs Supported
ACEP's Clinical Emergency Data Registry (CEDR)	American College of Emergency Physicians (ACEP) 4950 W. Royal Lane Irving, TX 75063 1-800-798-1822 www.acep.org/cedr	ACEP members will be charged \$0.10 per patient visit for the 2017 reporting year	Individual MIPS eligible clinicians, Groups		Advancing Care Information, Improvement Activities, Quality	Q066, Q076, Q091, Q093, Q116, Q187, Q254, Q255, Q317, Q326, Q415, Q416, Q419	Q066, Q317
ACO Health Solutions	626b Main Street, Suite 202 Nashville, TN 37026 www.acohealthsolutions.com	Our monthly fees range from \$150- \$350 per Quality Measure and per organizational entity cost of \$500 per month will be added.	Groups	 PCP attribution/assignment GPRO collecting and report Quality Registry Financial reporting Utilization reporting Population Health reporting We also offer ACO level pricing and we do chose the right to adjust our pricing model based on number of markets, group practice size and volume of total organizations. 	Advancing Care Information, Improvement Activities, Quality	Q001, Q046, Q110, Q111, Q112, Q113, Q117, Q118, Q128, Q134, Q155, Q204, Q226, Q236, Q312, Q370, Q438	None



Registry Name	Contact Information	Cost	Reporting Options Supported	Services Offered	Performance Categories Supported	Quality Measures Supported	eCQMs Supported
Acurus Solutions	160 S Old Springs Rd Suite 280 Anaheim, CA 92808 714-221-6300 www.acurussolutions.com	\$249 per provider, per year	Individual MIPS eligible clinicians, Groups	 Data extraction from EHR. Accept data in XML, Excel spreadsheets, CCDs from EHRs or other customized reports. Scan data extraction from paper charts. Retrieve clinical quality measures for MIPS reporting of individual eligible clinicians and group practices. Risk adjustment Comparison of measures by providers or groups. Customized reports for providers or organizations. Data submission to CMS after approval of vendor. 	Quality	All registry eligible quality measures	All available eCQMs



Registry Name	Contact Information	Cost	Reporting Options Supported	Services Offered	Performance Categories Supported	Quality Measures Supported	eCQMs Supported
Alpha II Registry	Alpha II, LLC 2074 Summit Lake Drive, Tallahassee, FL 32317 (800) 825-7421 http://www.alphaii.com Registry @Alphaii.com	\$475 per NPI, per year for 2017; volume discounts available	Individual MIPS eligible clinicians, Groups	The Alpha II Registry provides reporting for all MIPS Quality Measures and all Specialty Measure Sets for both Individuals and Groups. Not only do we work directly with physician practices, we also interface with a number of practice management systems, clearing houses, and EHRs. This allows us to offer a variety of data collection, editing, and submission workflow alternatives that minimizes duplication of effort, identifies each selected measure qualifying event, validates the appropriate use of numerators, and provides instantaneous feedback. As such, we greatly simplify the process for the physicians' practice. We welcome inquiries from physician practices, hospitals, healthcare associations, and healthcare software developers seeking efficiency in MIPS Quality reporting. Please contact us to discuss your specific needs.	Advancing Care Information, Improvement Activities, Quality	All registry eligible quality measures	None



Registry Name	Contact Information	Cost	Reporting Options Supported	Services Offered	Performance Categories Supported	Quality Measures Supported	eCQMs Supported
American College of Surgeons (ACS) Surgeon Specific Registry (SSR)	633 N St Claire St Chicago, IL 60611-3211 312-202-5408 www.facs.org	For 2017, the SSR is currently available to ACS surgeon members free of charge. It is available to non-ACS surgeon members for an annual fee of \$299.	Individual MIPS eligible clinicians		Improvement Activities, Quality	Q021, Q023, Q047, Q128, Q130, Q226, Q317, Q354, Q355, Q356, Q357, Q358, Q402	None
American Health Information Technologies LLC	950 S. Tamiami Trail, Suite 204 Sarasota, FL 34236 941-240-0103 www.amhitech.com	\$199-\$699 per provider, per year	Individual MIPS eligible clinicians, Groups	Our fees cover the entire program year including operational consulting, real-time performance feedback, data submission and any communication with CMS if needed.	Advancing Care Information, Improvement Activities, Quality	All registry eligible quality measures	All available eCQMs

Registry Name	Contact Information	Cost	Reporting Options Supported	Services Offered	Performance Categories Supported	Quality Measures Supported	eCQMs Supported
Anesthesia Quality Institute (AQI) National Anesthesia Clinical Outcomes Registry (NACOR)	1061 American Lane, Schaumburg, IL 60173 847-268-9192 https://www.aqihq.org/i ndex.aspx	ASA offers quality data submission as a benefit to ASA members. Non-ASA members are charged an annual fee of \$150 for participation	Individual MIPS eligible clinicians, Groups		Improvement Activities, Quality	Q039, Q044, Q046, Q047, Q076, Q109, Q110, Q111, Q128, Q130, Q131, Q154, Q155, Q181, Q226, Q238, Q276, Q317, Q342, Q402, Q404, Q408, Q412, Q414, Q424, Q426, Q427, Q430, Q435	None



Registry Name	Contact Information	Cost	Reporting Options Supported	Services Offered	Performance Categories Supported	Quality Measures Supported	eCQMs Supported
Anetronix, Inc.	3000 S. Jamaica Ct #140 Aurora, CO 80014 720-231-3233 www.anetronix. com	\$250-\$650 per eligible clinician, per year. Group discounts available. Additional services will be quoted separately.	Individual MIPS eligible clinicians, Groups	Anetronix is committed to streamlining the collection of anesthesia practice data for reporting measures, while providing valuable practice management decision making tools. Anetronix has a stress-free data input solution that will save you time and money. Services: Web based cloud data collection from your mobile device, tablet or computer. Detailed practice reports. Integration options for billing matrix (additional fees may apply). Review of billing data paired to collection data on a regular basis for accuracy. Additional practice management services available upon request.	Quality	Q021, Q044, Q046, Q047, Q076, Q128, Q130, Q131, Q166, Q276, Q352, Q358, Q404, Q424, Q426, Q427, Q430	Q130

Disclaimer: Each vendor has reviewed their organization's information below and provided confirmation of accuracy. Information included in this document was accurate at the time of posting; however CMS cannot guarantee that these services will be available or that the vendor will be successful uploading their files during the submission period. CMS cannot guarantee an eligible clinicians success in providing data for the program. Successful submission is contingent upon following the MIPS program requirements, the timeliness, quality, and accuracy of the eligible


clinicians' data provided for reporting, and the timeliness, quality, and accuracy of the vendor.





Registry Name	Contact Information	Cost	Reporting Options Supported	Services Offered	Performance Categories Supported	Quality Measures Supported	eCQMs Supported
ArborMetrix Qualified Registry	339 E. Liberty St. Suite 201, Ann Arbor, MI 48104 734-661-7944 www.arbormetrix.c om MIPS@arbormetrix. com	\$300 per provider, per year for affiliated organization- s. Volume and association discounts are available.	Individual MIPS eligible clinicians, Groups	ArborMetrix offers its clients and affiliated organizations a robust MIPS solution that includes: • Flexible data collection and interoperability approaches to best work with your internal workflows and data systems (i.e., practice management, EHR, etc.) • Live MIPS dashboards to help understand your performance and its underlying drivers • Continuous updates that provide timely and accurate reports with your most recent data • Support to help you along the process from data collection to final review	Improvement Activities, Quality	Q001, Q005, Q006, Q007, Q008, Q012, Q014, Q019, Q021, Q023, Q024, Q032, Q039, Q044, Q046, Q047, Q048, Q050, Q051, Q052, Q066, Q067, Q068, Q069, Q070, Q076, Q091, Q093, Q099, Q100, Q102, Q104, Q109, Q111, Q112, Q113, Q116, Q117, Q118, Q119, Q122, Q126, Q127, Q128, Q130, Q131, Q134, Q144, Q145, Q144, Q145, Q147, Q154, Q155, Q156, Q164, Q178, Q181, Q182, Q185, Q187, Q191, Q192, Q201, Q222, Q223, Q221, Q222, Q223, Q224, Q225, Q260, Q251, Q255, Q257, Q258, Q259, Q260, Q261, Q262,	All available eCQMs







Registry Name	Contact Information	Cost	Reporting Options Supported	Services Offered	Performance Categories Supported	Quality Measures Supported	eCQMs Supported
						Q263, Q264, Q265,	
						Q268, Q271, Q275,	
						Q303, Q304, Q317,	
						Q318, Q320, Q322,	
						Q323, Q324, Q325,	
						Q326, Q327, Q328,	
						Q329, Q330, Q331,	
						Q332, Q333, Q334,	
						Q335, Q336, Q337,	
						Q342, Q343, Q344,	
						Q345, Q346, Q347,	
						Q348, Q351, Q352,	
						Q353, Q358, Q370,	
						Q374, Q375, Q376,	
						Q383, Q384, Q385,	
						Q386, Q387, Q388,	
						Q389, Q390, Q391,	
						Q392, Q393, Q394,	
						Q395, Q396, Q397,	
						Q398, Q400, Q401,	
						Q402, Q403, Q404,	
						Q405, Q406, Q407,	
						Q408, Q409, Q410,	
						Q411, Q412, Q413,	
						Q414, Q415, Q416,	
						Q417, Q418, Q419,	
						Q420, Q421, Q422,	
						Q423, Q424, Q425,	
						Q426, Q427, Q428,	
						Q429, Q430, Q431,	
						Q432, Q433, Q434,	



Disclaimer: Each vendor has reviewed their organization's information below and provided confirmation of accuracy. Information included in this document was accurate at the time of posting; however CMS cannot guarantee that these services will be available or that the vendor will be successful uploading their files during the submission period. CMS cannot guarantee an eligible clinicians success in providing data for the program. Successful submission is contingent upon following the MIPS program requirements, the timeliness, quality, and accuracy of the eligible clinicians' data provided for reporting, and the timeliness, quality, and accuracy of the vendor.



Registry Name	Contact Information	Cost	Reporting Options Supported	Services Offered	Performance Categories Supported	Quality Measures Supported	eCQMs Supported
						Q435, Q436, Q437, Q438, Q439	



Registry Name	Contact Information	Cost	Reporting Options Supported	Services Offered	Performance Categories Supported	Quality Measures Supported	eCQMs Supported
Ascend BPO Services, Inc.	100 Overlook Center, Princeton, NJ 08540 877-827-2363 www.ascendbpo.co m	Free for Ascend BPO Services Premium Billing clients, \$99 for non- clients	Individual MIPS eligible clinicians, Groups	In addition to Qualified Registry services, Ascend BPO Services offers • Medical Billing Services / Revenue Cycle Management Services • End-to-end Back-office services • QPP (Quality Payment Program) Consultancy services. • MIPS (The Merit-based Incentive Payment System) • Advanced APMs (Advanced Alternative Payment Models) • PQRS reporting services	Advancing Care Information, Improvement Activities, Quality	All registry eligible quality measures	Q372, Q240, Q065, Q372, Q001, Q239, Q377, Q163, Q238, Q160, Q309, Q143, Q112, Q369, Q370, Q111, Q371, Q009, Q107, Q102, Q113, Q204, Q117, Q236, Q192, Q312, Q191, Q018, Q119, Q367, Q005, Q382, Q366, Q305, Q226, Q317, Q318, Q134, Q374, Q376, Q019, Q012, Q008, Q007, Q373, Q066, Q375, Q110, Q128, Q379, Q281, Q378,



Registry Name	Contact Information	Cost	Reporting Options Supported	Services Offered	Performance Categories Supported	Quality Measures Supported	eCQMs Supported
ASP.MD Inc.	229 3 rd Street Cambridge, MA 02142 617-864-6844 www.asp.md	Available only to ASP.MD subscribers, at no additional cost	Individual MIPS eligible clinicians, Groups	Electronic Submission of MIPS/ CQM Data	Advancing Care Information, Improvement Activities, Quality	All registry eligible quality measures	All available eCQMs
Athenahealth	311 Arsenal Street, Watertown, MA 02472 781-642-8800 http://www.athenah ealth.com	Offered at no cost to Athenaone and Athenaclinicals clients	Individual MIPS eligible clinicians, Groups	 QPP reporting/submission Clinical Measure Dashboard, includes measure performance data for enrolled eligible clinicians On-demand performance feedback reports 	Advancing Care Information, Improvement Activities, Quality	Q001, Q005, Q006, Q007, Q008, Q012, Q014, Q039, Q047, Q048, Q050, Q051, Q052, Q065, Q066, Q091, Q093, Q110, Q111, Q112, Q113, Q116, Q117, Q118, Q119, Q126, Q127, Q128, Q130, Q131, Q134, Q154, Q155, Q224, Q226, Q236, Q238, Q243, Q317, Q331, Q332, Q333, Q334, Q370, Q398, Q418, Q431, Q185, Q320, 343, Q439, Q350, Q351, Q352, Q353, Q354, Q355, Q356	Q001,Q005, Q007, Q008, Q009, Q012, Q018, Q019, Q065, Q066, Q102, Q107, Q110, Q111, Q112, Q113, Q117, Q119, Q128, Q130, Q134, Q143, Q163, Q191, Q192, Q204 Q226, Q236, Q238, Q239, Q240, Q309, Q310, Q312, Q317, Q318, Q369, Q370, Q371, Q372, Q371, Q372, Q373, Q374, Q375, Q376, Q377, Q378, Q379, Q382

16

Disclaimer: Each vendor has reviewed their organization's information below and provided confirmation of accuracy. Information included in this document was accurate at the time of posting; however CMS cannot guarantee that these services will be available or that the vendor will be successful uploading their files during the submission period. CMS cannot guarantee an eligible clinicians success in providing data for the program. Successful submission is contingent upon following the MIPS program requirements, the timeliness, quality, and accuracy of the eligible clinicians' data provided for reporting, and the timeliness, quality, and accuracy of the vendor.



Registry Name	Contact Information	Cost	Reporting Options Supported	Services Offered	Performance Categories Supported	Quality Measures Supported	eCQMs Supported
AUGS Quality Improvement Registry (AQUIRE)	1100 Wayne Ave Suite 670 Silver Spring, MD 20190 301-273-2635 http://www.augs. org	Basic participation in AQUIRE is a benefit of AUGS membership with no additional fee charged.	Individual MIPS eligible clinicians, Groups	 Web data entry portal including with nine QPP approved measures with manual, electronic reporting and submission of quality measures via web tool. Benchmarking report/dashboard to monitor and compare outcomes to their peers. Services include: continuous performance feedback reports, comparison to registry and national benchmarks (where available) and peer-to-peer comparison; performance gap analysis Fulfills the requirements for Maintenance of Certification Part IV 	Advancing Care Information, Improvement Activities, Quality	Q021, Q023, Q358, Q422, Q428, Q429, Q432, Q433, Q434	None



Registry Name	Contact Information	Cost	Reporting Options Supported	Services Offered	Performance Categories Supported	Quality Measures Supported	eCQMs Supported
BDA Health Informatics, LLC	2601 Fortune Circle East, Suite 301A, Indianapolis, IN 46241 800-783-8014 tlp@billdunbar. com www.billdunbar.co m/bdahealth- informatics	Fees ranging from \$200- \$800 per eligible clinician/ per year	Individual MIPS eligible clinicians, Groups	Through QMP AssistTM, we provide an easy to use, cloud-based solution for managing the quality metrics required by CMS and other Payers. Our tool allows: (1) identification of patients subject to specific quality measures, (2) tracking, monitoring, and reporting of quality metrics on an on-going basis, (3) validating results performing gap analyses, and making course corrections as needed, and (4) satisfying reporting requirements efficiently.	Advancing Care Information, Improvement Activities, Quality	Q001, Q005, Q007, Q008, Q021, Q023, Q032, Q047, Q048, Q050, Q065, Q066, Q076, Q091, Q093, Q102, Q110, Q111, Q112, Q113, Q116, Q177, Q128, Q130, Q134, Q143, Q154, Q155, Q160, Q178, Q179, Q180, Q181, Q204, Q226, Q236, Q259, Q265, Q282, Q283, Q284, Q286, Q236, Q331, Q332, Q333, Q334, Q337, Q332, Q333, Q334, Q337, Q338, Q342, Q344, Q345, Q357, Q358, Q370, Q374, Q387, Q391, Q394, Q398, Q400, Q401, Q402, Q408, Q410, Q412, Q414, Q418, Q431, Q438, Q443, Q444, Q454, Q455, Q457	None



Registry Name	Contact Information	Cost	Reporting Options Supported	Services Offered	Performance Categories Supported	Quality Measures Supported	eCQMs Supported
Boston Medical Center	Boston Medical Center One Boston Medical Center Place Boston, MA 02118 617-414-1716	Exclusively for BMC clinical practices at no cost.	Individual MIPS eligible clinicians, Groups	 Data aggregation and submission services for BMC EPs and GPRO Group Practice(s) participating in MIPS. Provider performance dashboard updated monthly and available to participating BMC EPs and GPROs. 	Quality	Q001, Q005, Q007, Q008, Q009, Q012, Q014, Q018, Q019, Q047, Q065, Q066, Q102, Q111, Q112, Q113, Q117, Q118, Q119, Q128, Q130, Q134, Q140, Q141, Q143, Q154, Q155, Q160, Q163, Q191, Q192, Q204, Q226, Q236, Q238, Q239, Q240, Q281, Q303, Q304, Q305, Q309, Q310, Q312, Q317, Q318, Q366, Q367, Q369, Q370, Q371, Q372, Q373, Q374, Q375, Q376, Q377, Q378, Q379, Q382, Q384, Q385, Q388, Q389	Q367, Q112, Q191, Q192, Q309, Q382, Q240, Q378, Q310, Q374, Q113, Q236, Q007, Q281, Q370, Q371, Q117, Q163, Q001, Q119, Q019, Q018, Q376, Q375, Q377, Q005, Q008, Q160, Q373, Q305, Q204, Q372, Q366, Q107, Q009, Q066, Q065, Q143, Q102, Q238, Q312, Q239, Q111, Q369, Q128, Q110, Q134, Q317, Q226, Q379, Q012



Registry Name	Contact Information	Cost	Reporting Options Supported	Services Offered	Performance Categories Supported	Quality Measures Supported	eCQMs Supported
BrickMed, LLC	1800 SW 27 Ave Suite 505 Miami, FL 33145 305-774-0081 www.brickmed.com	\$179-\$899 per clinician reporting under TIN/per year	Individual MIPS eligible clinicians, Groups	Qualified Registry services include data ingest, two or more reporting progress summaries, and XML file preparation and submission. Bespoke services may also be available at an additional fee for custom analytics, non-QPP quality initiatives, or complex/challenging data extraction scenarios (subject to data quality requirements).	Improvement Activities, Quality	Q005, Q006, Q012, Q014, Q019, Q021, Q023, Q024, Q039, Q044, Q046, Q051, Q052, Q067, Q068, Q069, Q076, Q091, Q104, Q109, Q110, Q130, Q131, Q143, Q144, Q146, Q178, Q181, Q225, Q226, Q249, Q250, Q261, Q268, Q317, Q320, Q324, Q343, Q404, Q424, Q426, Q427, Q430, Q439, Q445	None



Registry Name	Contact Information	Cost	Reporting Options Supported	Services Offered	Performance Categories Supported	Quality Measures Supported	eCQMs Supported
CareManager Analytics	Enli Health Intelligence 1600 NW 167th Place Suite 33 Beaverton, OR 97006 844-572-6400 http://www.enli.net	\$100 per provider/ per year	Individual MIPS eligible clinicians, Groups	 CQM report generation CQM submission 	Quality	Q001, Q005, Q006, Q007, Q008, Q032, Q039, Q047, Q051, Q052, Q110, Q111, Q112, Q113, Q117, Q118, Q128, Q130, Q134, Q154, Q155, Q187, Q204, Q226, Q236, Q238, Q317, Q318, Q320, Q370, Q418, Q438, Q439	Q001, Q005, Q006, Q007, Q008, Q032, Q039, Q047, Q051, Q052, Q110, Q111, Q112, Q113, Q117, Q118, Q128, Q130, Q134, Q154, Q155, Q187, Q204, Q226, Q236, Q238, Q317, Q318, Q320, Q370, Q418, Q438,
Cedaron Medical	1644 Da Vinci Ct Davis, CA 95618 530-758-7007 www.cedaron.com	Reporting is free for our Connect customers. Users must have Connect in order to submit	Individual MIPS eligible clinicians, Groups	Connect by Cedaron is a complete EMR for PT, OT, Speech and Hand Therapy. Our MIPS Reporting is part of the legendary service offered to our customers including Unlimited phone and Email support. MIPS Reporting is free for our Connect customers with extensive Video tutorials, Automatic data validations and Real-time performance reports.	Quality	Q047, Q126, Q127, Q128, Q130, Q131, Q134, Q154, Q155, Q181, Q182, Q217, Q218, Q219, Q220, Q221, Q222, Q223, Q226, Q281, Q282, Q283, Q284, Q286, Q288, Q431	None



Registry Name	Contact Information	Cost	Reporting Options Supported	Services Offered	Performance Categories Supported	Quality Measures Supported	eCQMs Supported
Central Utah Informatics, LLC	1055 N 500 W. Provo, UT 84604 801-812-5555 www.centralutahinf ormatics.com	\$350 per provider, group discounts available	Individual MIPS eligible clinicians, Groups	Program education and training, Periodic feedback report, performance monitoring, Measure Selection Assistance, and Data Extraction Services	Advancing Care Information, Improvement Activities, Quality	All registry eligible quality measures	All available eCQMs



Registry Name	Contact Information	Cost	Reporting Options Supported	Services Offered	Performance Categories Supported	Quality Measures Supported	eCQMs Supported
Cerner HealtheRegistries: MIPS Quality Reporting	Cerner Corporation 2800 Rockcreek Parkway Kansas City, MO 64117 1-816-221-1024 www.cerner.com	Content subscription pricing begins at \$70 per provider per month. Additional offerings include: Initial setup, annual configuration fee, data onboarding (price per data sources), ongoing workflow/ regulatory guidance and updates. Prices are tailored to each client's unique scenario, please contact us for detailed pricing.	Individual MIPS eligible clinicians, Groups	 Data Aggregation across multiple data sources Consulting Support for measure validation and optimization Consulting Support for measure selection and performance management Submission to CMS 	Quality	Q001, Q005, Q006, Q007, Q008, Q039, Q047, Q051, Q052, Q065, Q066, Q091, Q110, Q111, Q112, Q113, Q117, Q119, Q128, Q134, Q154, Q155, Q204, Q226, Q236, Q238, Q326, Q402, Q431	None



Registry Name	Contact Information	Cost	Reporting Options Supported	Services Offered	Performance Categories Supported	Quality Measures Supported	eCQMs Supported
Clinicspectrum Registry	Clinicspectrum, Inc. 2222 Morris Ave 2nd Floor Union, NJ 07083 Program Representative: Vishal Gandhi Phone: 908-834- 1608 vishal@clinicspectru m.com Technical Contact: Tushar Desai, Phone: 413.822.9340, tushar@clinicspectr um.com Support Team: 908- 206-4254, 908-688- 8810, MIPSregistry@clinic spectrum.com Website: https://MIPSregistry .clinicspectrum.com	\$150 per provider for Quality Reporting, Advance Care Information or Improvement Activities. Additional \$50 for each additional performance category reporting per provider.	Individual MIPS eligible clinicians, Groups	Qualified Registry Website for Manual Data Entry, File Upload/ download facility, MIPS Score calculation based on reported measure and validations/ suggestions. Services will be provided to log in to your certified EHR Technology, Download MIPS data and Import into Clinicspectrum MIPS Registry. *EHR Integration can be offered to extract data from Certified EHR Technology (Additional Charges may apply). Clinicspectrum offers specialized services and technology platforms to empower cost effective hybrid workflow in Healthcare. Email us at MIPSRegistry@clinicspectrum.com or visit our website: https://MIPSRegistry.clinicspectrum.com.	Advancing Care Information, Improvement Activities, Quality	All registry eligible quality measures	All available eCQMs



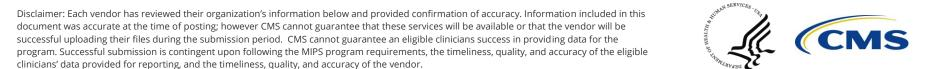
Registry Name	Contact Information	Cost	Reporting Options Supported	Services Offered	Performance Categories Supported	Quality Measures Supported	eCQMs Supported
Clinigence	1100 Spring Street Suite 830 Atlanta, GA 30309 678-466-6650 sales@clinigence.co m www.clinigence.com	Starting at \$199 per eligible clinician, per year- dependent on volume and services.	Individual MIPS eligible clinicians, Groups	As a part of the MACRA/MIPS reporting services Clinigence provides: Clinical EMR data integration and implementation; Daily score updates; Gaps in care analysis for score improvement; Quality data submission based on EHR Reporting, Qualified Registry, and the CMS Web Interface. Support for some Improvement Activities. Registry and EHR direct submissions services are based on an automated EMR integration requiring no end user data entry. Clinigence also supports numerous other P4P, AAPM, and reporting programs, including PCMH, MSSP ACO, CPC+, HEDIS, etc. Please contact us for details and volume discounts.	Improvement Activities, Quality	All registry, web- interface, and EHR eligible quality measures	All available eCQMs



Registry Name	Contact Information	Cost	Reporting Options Supported	Services Offered	Performance Categories Supported	Quality Measures Supported	eCQMs Supported
Covisint	26533 Evergreen Rd, Suite 500 Southfield, MI 48076 Info.covisint@covisi nt.com	Costs provided are per category, and are per provider, per year: -Quality: \$399 -IA: \$399 -Quality and IA: \$449 -ACI: Custom quote MIPS Group Practice reporting: Custom based on quality measures and or IA for groups. Volume and other discounts available.	Individual MIPS eligible clinicians, Groups	Web Based Portal submissions, Individual measures submissions, Population analysis based on encounters, Pre-package Custom Measure groups, GPRO	Advancing Care Information, Improvement Activities, Quality	All registry eligible quality measures	None



Registry Name	Contact Information	Cost	Reporting Options Supported	Services Offered	Performance Categories Supported	Quality Measures Supported	eCQMs Supported
Cozeva Qualified Registry	Applied Research Works 1000 Elwell Court Suite 238 Palo Alto, CA 94303 808-347-2113 www.cozeva.com	\$249 per provider, per year	Individual MIPS eligible clinicians, Groups	Cozeva Qualified Registry supports performance measurement and reporting, performance improvement and population health, and clinical effectiveness research through registry technology and services. This includes performance measure adherence reports to groups, practices, and individual clinicians. These performance reports provide measure calculation at both the practice site level and include national averages for benchmarking. This ensures that the quality care for each individual clinician is adequately benchmarked against other clinicians and against performance rates at multiple levels of aggregation. Cozeva Qualified Registry will report measures to CMS on behalf of individual clinicians and groups for Alternative Payment Models (APMs) and the Merit Based Incentive Payment System (MIPS).	Advancing Care Information, Improvement Activities, Quality	Q001, Q008, Q046, Q066, Q110, Q111, Q112, Q113, Q117, Q119, Q128, Q130, Q134, Q163, Q204, Q226, Q236, Q238, Q240, Q281, Q305, Q309, Q310, Q312, Q317, Q318, Q321, Q370, Q374, Q402, Q438	Q001, Q005, Q008, Q110, Q111, Q112, Q113, Q117, Q119, Q128, Q130, Q134, Q163, Q204, Q226, Q236, Q238, Q240, Q281, Q305, Q309, Q310, Q312, Q317, Q318, Q370, Q374



Registry Name	Contact Information	Cost	Reporting Options Supported	Services Offered	Performance Categories Supported	Quality Measures Supported	eCQMs Supported
CureMD.com,	120 Broadway, 35 th Floor New York, NY 10271 718-213-4870 www.curemd.com	\$199 per TIN/NPI combination, per year	Individual MIPS eligible clinicians, Groups	 \$199 per file submission per Individual NPI. MIPS Consulting services available. Customized packages available for large group. 	Advancing Care Information, Improvement Activities, Quality	All registry eligible quality measures	Q134, Q317, Q374, Q373, Q130, Q128, Q379, Q378, Q240, Q001, Q163, Q309, Q112, Q111, Q113, Q117, Q119, Q305, Q226, Q318, Q066, Q110, Q281, Q310, Q239, Q238, Q369, Q370, Q107, Q204, Q236, Q312, Q382



Registry Name	Contact Information	Cost	Reporting Options Supported	Services Offered	Performance Categories Supported	Quality Measures Supported	eCQMs Supported
Dashboard MD	5801 NW 151 Street, Suite 301 Miami Lakes, FL 33014 877-289-2311 www.dashboardmd .com	\$360 per provider/ per year	Individual MIPS eligible clinicians, Groups	Interactive Daily CQM Performance Monitoring Dashboards with drill through to patient detail, Gaps In Care, Population Management with Ad Hoc Clinical Reporting. Automated PM/EMR Data Interface. Quality Measure Submissions, ACI and IA Attestation.	Advancing Care Information, Improvement Activities, Quality	Q001, Q006, Q012, Q039, Q051, Q065, Q066, Q107, Q110, Q111, Q112, Q113, Q117, Q118, Q19, Q122, Q128, Q134, Q163, Q204, Q219, Q226, Q236, Q238, Q240, Q281, Q305, Q309, Q310, Q317, Q318, Q366, Q369, Q372, Q382, Q418	Q240, Q001, Q309, Q112, Q111, Q113, Q117, Q119, Q366, Q226, Q318, Q012, Q066, Q110, Q310, Q065, Q239, Q238, Q107, Q204, Q236, Q312, Q382, Q160, Q130, Q128, Q006, Q039, Q051, Q118, Q122, Q219, Q418, Q444



Registry Name	Contact Information	Cost	Reporting Options Supported	Services Offered	Performance Categories Supported	Quality Measures Supported	eCQMs Supported
Decision Population Health	Decision Patterns LLC 281 Wayne Ave, Oakland, CA 94606 MIPS@decisionpatt erns.com decisionpatterns.co m	\$399 per NPI/TIN, per year. Volume and group practice discounts may apply.	Individual MIPS eligible clinicians, Groups	Includes identifying, tracking/calculating and submission of clinical quality measures as well as advanced analytic features including: Population health registry Risk and cost management Advanced data mining Improvement Activity (IA) reporting	Improvement Activities, Quality	All registry eligible quality measures	Q240, Q001, Q163, Q309, Q112, Q111, Q009, Q102, Q113, Q117, Q192, Q191, Q119, Q005, Q366, Q305, Q226, Q318, Q019, Q012, Q008, Q007, Q066, Q110, Q281, Q310, Q065, Q239, Q238, Q370, Q371, Q107, Q204, Q236, Q312, Q018, Q367, Q382, Q317, Q134, Q374, Q160, Q376, Q373, Q130, Q128, Q379, Q378, Q372, Q377



Registry Name	Contact Information	Cost	Reporting Options Supported	Services Offered	Performance Categories Supported	Quality Measures Supported	eCQMs Supported
Digital Medical Solutions Registry	Digital Medical Solutions Inc. 714 Casey Key Rd Nokomis, FL 34275 888-927-7774 www.office medicine.com	\$495 per submission, per eligible clinician	Individual MIPS eligible clinicians, Groups	Measure selection guidance, data entry guidance, data collection, error resolution and submission.	Advancing Care Information, Improvement Activities, Quality	All registry eligible quality measures	Q240, Q001, Q163, Q309, Q112, Q111, Q009, Q102, Q113, Q117, Q192, Q191, Q119, Q005, Q318, Q019, Q012, Q008, Q007, Q066, Q110, Q281, Q310, Q065, Q239, Q238, Q143, Q369, Q370, Q371, Q107, Q204, Q236, Q312, Q018, Q367, Q382, Q317, Q134, Q374, Q160, Q376, Q373, Q375, Q130, Q128, Q379, Q378, Q372, Q377



Registry Name	Contact Information	Cost	Reporting Options Supported	Services Offered	Performance Categories Supported	Quality Measures Supported	eCQMs Supported
DrexelMed Registry	Drexel University 1601 Cherry Street Suite 11498, Philadelphia, PA 19102 215-255-7392	Available only to DrexelMed employed clinicians, at no cost.	Individual MIPS eligible clinicians, Groups	Reporting for Quality, Improvement Activities, and Advancing Care Information to CMS.	Advancing Care Information, Improvement Activities, Quality	Q001, Q006, Q110, Q112, Q113, Q119, Q128, Q130, Q226, Q236	Q370, Q236, Q001, Q238, Q281, Q318, Q305, Q374, Q309, Q113, Q117, Q226, Q312, Q112
E*HealthLine Com Inc.	2450 Venture Oaks Way, Suite 100, Sacramento, CA 95833 916-924-8092 http://www.ehealthl ine.com	No cost to members. Non-members: \$200-\$250 per provider, per year. Special Group Pricing: Contact E*HealthLine for details at 916-924-8092.	Individual MIPS eligible clinicians, Groups	E*HealthLine offers Clinical Integration, ACO, Medical Home, and MIPS Reporting. E*HealthLine offer all individual measures. E HealthLine Com Inc., is free for members and nonmember please contact us. In addition, provides products and services for population health management, referral tracking, care coordination and other pay for performance (P4P) and clinical quality reporting programs, such as ACO, CCM, PCMH/PCSP, MSSP, HEDIS, etc. through which providers can leverage clinical quality data and analytics to maximize their payment reimbursements. Please contact us for details. 916- 924-8092.	Advancing Care Information, Improvement Activities, Quality	All registry eligible quality measures	Q066, Q112, Q310, Q113, Q110, Q111, Q312, Q117, Q163, Q001, Q119, Q204, Q065, Q007, Q005, Q008, Q012, Q018, Q019, Q318, Q366, Q143, Q130, Q128, Q192, Q191, Q369, Q373, Q374, Q317



Registry Name	Contact Information	Cost	Reporting Options Supported	Services Offered	Performance Categories Supported	Quality Measures Supported	eCQMs Supported
e2o Health	e2o Health, Inc. 21151 S. Western Ave Suite 144 Torrance, CA 90501 800-409-0096 www.MIPSWatchDog.com	\$1,500 per provider/ per year for complete MIPS support and submission	Individual MIPS eligible clinicians, Groups	Our cost includes comprehensive support and education around MIPS Measure Selection Submission, Assistance around Advancing Care Information and Improvement Activities. We will also work with you throughout the year, provide feedback, to ensure that accurate information is submitted on time to CMS and will ensure compliance with MIPS. We guarantee our work.	Advancing Care Information, Improvement Activities, Quality	All registry eligible quality measures	All available eCQMs
eClinicalweb (eClinicalWorks)	2 Technology Drive, Westborough, MA 01581 508-475-0450 www.eClinicalWorks .com	Package 1: \$250 per Eligible Clinician (EC) for Quality Category Reporting only Package 2: \$350 per Eligible Clinician (EC) for Quality Category Reporting and assistance with attestation for Advancing Care Information and Improvement	Individual MIPS eligible clinicians, Groups	Leverage Clinical Excellence to drive compliance and seamless reporting which may help maximize reimbursements: Innovative and reliable Population Health Solution, integrated on the same platform as eClinicalWorks #1 Ambulatory EHR. Seamlessly aggregate, analyze, report and comply with Quality Improvement Programs. Point of Care integration to improve efficiency and productivity which may help achieve superior compliance. Actionable analytic dashboards help accurately identify gaps in care and	Quality	Q001, Q005, Q006, Q007, Q008, Q012, Q019, Q039, Q046, Q047, Q048, Q050, Q051, Q051, Q052, Q091, Q093, Q102, Q110, Q111, Q112, Q113, Q116, Q117, Q118, Q119, Q122, Q126, Q127, Q128, Q130, Q131, Q134, Q137, Q138, Q143, Q144, Q154, Q155, Q176, Q177, Q178, Q179, Q180, Q181, Q182, Q185, Q204, Q205, Q217, Q218, Q224, Q226, Q236, Q238, Q249, Q251, Q263, Q264, Q265,	Q240, Q001, Q163, Q309, Q112, Q111, Q009, Q102, Q113, Q117, Q192, Q191, Q119, Q005, Q366, Q305, Q226, Q318, Q019, Q012, Q008, Q007, Q066, Q110, Q281, Q310, Q065, Q239, Q238, Q143, Q369, Q370, Q371, Q107, Q204, Q236, Q312, Q018, Q367, Q382,

33

Disclaimer: Each vendor has reviewed their organization's information below and provided confirmation of accuracy. Information included in this document was accurate at the time of posting; however CMS cannot guarantee that these services will be available or that the vendor will be successful uploading their files during the submission period. CMS cannot guarantee an eligible clinicians success in providing data for the program. Successful submission is contingent upon following the MIPS program requirements, the timeliness, quality, and accuracy of the eligible clinicians' data provided for reporting, and the timeliness, quality, and accuracy of the vendor.



Registry Name	Contact Information	Cost	Reporting Options Supported	Services Offered	Performance Categories Supported	Quality Measures Supported	eCQMs Supported
		Activities reporting. Note: One-time setup and training fee may apply for each package. Bundled pricing available. Contact macra@eclinica lworks.com for details.		performance compliance in towards the benchmarks. • Dedicated project team guides with measure selection, workflow mapping, education, pre-validation and submission process. Please contact macra@eclinicalworks.com for additional details.		Q268, Q276, Q277, Q278, Q279, Q282, Q283, Q284, Q286, Q288, Q317, Q320, Q322, Q325, Q331, Q332, Q336, Q340, Q342, Q343, Q350, Q351, Q352, Q353, Q354, Q355, Q356, Q357, Q358, Q390, Q397, Q398, Q401, Q402, Q410, Q431	Q317, Q134, Q374, Q160, Q376, Q373, Q375, Q130, Q128, Q379, Q378, Q372, Q377



Registry Name	Contact Information	Cost	Reporting Options Supported	Services Offered	Performance Categories Supported	Quality Measures Supported	eCQMs Supported
eMedical Registry	eMedPractice 2150 Lake Ida Rd, Suite 6, Delray Beach, FL 33445 Ph: 561-921-0978 Fax:561-921-0979 www.emedpractice. com	Free for providers using the eMedPractice EHR or practice management system, or \$199 per provider, per year	eligible clinicians,	 EHR Practice Management Registry 	Advancing Care Information, Improvement Activities, Quality	Q112, Q047, Q113, Q236, Q007, Q370, Q371, Q163, Q130, Q318, Q204, Q111, Q128, Q110, Q134, Q317, Q226, Q374 Q001, Q309, Q009, Q117, Q119, Q005, Q008, Q239	Q125, Q130, Q165, Q145, Q159,Q160, Q123, Q068, Q139, Q164, Q127, Q069, Q147, Q002, Q022, Q138, Q182, Q050, Q122, Q124, Q128, Q131, Q134, Q135, Q144, Q155
EMMI Physician Services, Inc	3116 W. March Lane Suite 200, Stockton, CA 95219-2370 209-473-6555	\$100 per provider	Individual MIPS eligible clinicians, Groups	EMMI Physician Services is a billing Company in business over 30 years with multiple offices, onsite IT Dept, and Programmer services, we will be providing MIPS submission.	Quality	All registry eligible quality measures	None



Registry Name	Contact Information	Cost	Reporting Options Supported	Services Offered	Performance Categories Supported	Quality Measures Supported	eCQMs Supported
ENCOR Q	Medisolv 10440 Little Patuxent Parkway Columbia, MD 21044 443-539-0505 www.medisolv.com	\$550 per eligible clinician, per year. Volume discounts available.	Individual MIPS eligible clinicians, Groups	Implementation of 6-8 Measures and QPP Quality Reporting Services Turnkey implementation, data validation and submission services. A one-time custom data extraction set up fee may apply in some instances.	Advancing Care Information, Improvement Activities, Quality	Q001, Q005, Q007, Q008, Q009, Q012, Q018, Q019, Q032, Q047, Q065, Q066, Q076, Q091, Q093, Q102, Q110, Q111, Q112, Q113, Q117, Q119, Q128, Q130, Q160, Q163, Q191, Q192, Q204, Q226, Q236, Q236, Q238, Q239, Q240, Q255, Q281, Q305, Q309, Q310, Q312, Q317, Q318, Q366, Q367, Q369, Q370, Q371, Q372, Q373, Q374, Q375, Q376, Q377, Q378, Q379, Q382, Q402, Q407, Q415, Q416, Q431, Q450	All available eCQMs



Registry Name	Contact Information	Cost	Reporting Options Supported	Services Offered	Performance Categories Supported	Quality Measures Supported	eCQMs Supported
Epividian, Inc.	4819 Emperor Blvd, Suite 400, Durham, NC 27703 919-323-8728 www.epividian.com	\$349 per eligible clinician, per year (includes CHORUS)	Individual MIPS eligible clinicians, Groups	The Epividian CHORUS solution compiles quality metrics weekly by analyzing the data already documented in the practice's EHR system. CHORUS includes many other reports, query tools, and population analysis for chronic illness management. Providers receive patient-level reporting of numerous quality measures that ensure gaps in care and/or documentation are addressed at the point of care.	Advancing Care Information, Improvement Activities, Quality	All registry eligible quality measures.	Q066, Q305, Q236, Q238, Q239, Q226, Q112, Q309, Q310, Q113, Q240, Q110, Q111, Q117, Q163, Q001, Q119, Q204, Q065, Q007, Q005, Q018, Q019, Q318, Q107, Q009, Q366, Q367, Q160, Q134, Q130, Q128, Q369, Q370, Q382, Q372, Q379, Q281, Q373, Q374, Q377, Q317
EVMS Academic Physicians and Surgeons Health Services Foundation	4111 Monarch Way, Suite 500 Norfolk, VA 23508 757-451-6200 www.evms.edu	Available only to EVMS providers, at no cost.	Groups		Advancing Care Information, Improvement Activities, Quality	Q001, Q051, Q066, Q116, Q119, Q122, Q137, Q226, Q236, Q326, Q331, Q332, Q333, Q338, Q340, Q402, Q410,	None



Registry Name	Contact Information	Cost	Reporting Options Supported	Services Offered	Performance Categories Supported	Quality Measures Supported	eCQMs Supported
Falcon Registry	Falcon Physician 1551 Wewatta St Denver, CO 80202 Phone: 1-877-99- Falcon or 1-877- 993-2526 Website: http://www.falcone hr.com Email: Falcon@davita.com	Only available to Falcon Physician Platinum customers, cost is included in comprehensive fee.		Service is available only to Falcon Physician Platinum Customers who have paid the comprehensive fee. Cost is included in the overall charge assessed to Falcon Physician Platinum Customers. No separate fee is assessed to these customers.	Quality	Q001, Q047, Q110, Q111, Q119, Q122, Q128, Q130, Q226, Q236, Q238, Q312, Q317, Q329, Q330, Q373	Q001, Q110, Q111, Q119, Q128, Q130, Q226, Q236, Q238, Q312, Q317, Q373



Registry Name	Contact Information	Cost	Reporting Options Supported	Services Offered	Performance Categories Supported	Quality Measures Supported	eCQMs Supported
FIGMd POLARIS	FIGmd Inc. 6952 Rote Road, Suite 400, Rockford, IL 61107. 773-672 3155 http://www.figmd. com Eligibility: Providers who do not participate in other FIGmd Managed Specialty Societies' QRs/QCDRs. Contact us at polaris@figmd.com to find out if you are eligible for participation	MIPS Solution Pricing- Quality Category: \$360/provider /year; ACI Category: \$50/ provider/year; and IA category: \$50/provider/y ear	Individual MIPS eligible clinicians, Groups	*Integration with more than 100 EHR/PM systems *2015 ONC HIT certified registry platform. I. Quality Category: A. Quality performance dashboard: Key features: (1) Continuous performance feedback reports (2) Comparison to registry and CMS national benchmarks (where available) (3) tips to improve performance on supported quality measure (B) Electronic submission of measures (C) Manual reporting of related QPP measures via web tool II. Advancing Care Information A. Attestation module B. Electronic submission III. Improvement Activity A. Attestation module B. Electronic submission Additional Optional Modules like a. Practice Improvement Activity Module b. Patient portal c. Patient Reported Outcomes (PRO) d. Care Plan also becoming available in POLARIS in 2017 (priced separately).	Advancing Care Information, Improvement Activities, Quality	All registry eligible quality measures	All available eCQMs



Registry Name	Contact Information	Cost	Reporting Options Supported	Services Offered	Performance Categories Supported	Quality Measures Supported	eCQMs Supported
Forward Health Group	1 S. Pinckney St. Suite 301 Madison, WI 53703 608-729-7530 www.forward healthgroup.com maximize@forward healthgroup.com	Cost varies with complexity; \$299-\$499 per submission per eligible clinicians in group practice. Requires Forward Health Group's Population Manager platform; implementati on fees varies based on number of measures and data sources and availability of data.	Individual MIPS eligible clinicians, Groups	2017 Individual eligible clinician submission. 2017 group practice submission; 24/7 access to PopulationManager online reporting tools; strategic direction and support to maximize bonus points and incentives; workflow analysis to improve payment adjustment potential	Advancing Care Information, Improvement Activities, Quality	All registry eligible quality measures	All available eCQMs



Registry Name	Contact Information	Cost	Reporting Options Supported	Services Offered	Performance Categories Supported	Quality Measures Supported	eCQMs Supported
FOTO Quality Registry	Focus On Therapeutic Outcomes, Inc. 2910 Tazewell Pike, Suite E Knoxville, TN 37918 800-482-3686	\$100 per TIN/per year, \$2.00/per episode validated	Individual MIPS eligible clinicians	Quarterly validations of measures collected to-date is completed and a summary/feedback report provided to the eligible provider.	Quality	Q128, Q130, Q131, Q154, Q155, Q182, Q217, Q218, Q219, Q220, Q221, Q222, Q223	None
gEHRimed	16 Biltmore Ave Suite 300 Asheville, NC 28801 828-348-2888 www.gehrimed.com	Available to gEHRiMed customers at \$600 per eligible clinician, per year	Individual MIPS eligible clinicians, Groups		Advancing Care Information, Improvement Activities, Quality	Q001, Q006, Q047, Q110, Q154, Q155, Q181, Q282, Q283, Q332, Q342	Q107, Q236, Q281, Q318, Q111, Q128, Q110, Q134, Q226



Registry Name	Contact Information	Cost	Reporting Options Supported	Services Offered	Performance Categories Supported	Quality Measures Supported	eCQMs Supported
GeniusDoc Inc.	11645 Wilshire Blvd. Suite 701 Los Angeles, CA 90025 310-752-7772 http://www.geniusd oc.com	\$199 per provider, per year for registry reporting annually. Consulting Charges for Data Extraction and Analytics Extra and not included with per provider registry reporting fee. Discounts for large groups, group reporting, billing companies, and EHRs.	Individual MIPS eligible clinicians, Groups	Extracted Data must be received from practice in Excel Format for conversion to XML for submission to CMS.	Advancing Care Information, Improvement Activities, Quality	Q001, Q005, Q006, Q007, Q008, Q039, Q046, Q047, Q048, Q050, Q051, Q052, Q065, Q066, Q067, Q068, Q069, Q070, Q099, Q100, Q111, Q112, Q113, Q116, Q117, Q118, Q119, Q126, Q127, Q128, Q130, Q131, Q134, Q143, Q144, Q154, Q155, Q156, Q178, Q182, Q204, Q205, Q217, Q218, Q219, Q220, Q221, Q222, Q223, Q224, Q250, Q251, Q264, Q265, Q276, Q277, Q278, Q279, Q282, Q291, Q294, Q317, Q326, Q331, Q332, Q333, Q343, Q350, Q353, Q370, Q387, Q390, Q394, Q395, Q394, Q395, Q396, Q397, Q398, Q400, Q408, Q411, Q412, Q418, Q425, Q431, Q438, Q449, Q450, Q451, Q452, Q453, Q456, Q457	All available eCQMs

42



Registry Name	Contact Information	Cost	Reporting Options Supported	Services Offered	Performance Categories Supported	Quality Measures Supported	eCQMs Supported
Guardian	Guardian Health Services, LLC 483 N Semoran Blvd, Suite 204 Winter Park, FL 32792 www.itsguardian. com	\$150-\$350 per eligible clinician, per year	Individual MIPS eligible clinicians, Groups	 Online tools and direct assistance for collecting, validating, and submitting ALL Registry eligible MIPS Quality, Advancing Care Information, and Improvement Activity Measures. Web interface for MIPS Quality, Advancing Care Information, and Improvement Activity Measures. Web interface for MIPS Quality, Advancing Care Information, and Improvement Activity Measure Training to individual and group practices, including primary care and full spectrum of qualified specialists. Assistance in identifying required specialty specific and Registry eligible quality measures based on the unique services provided by individual and group practices. Direct monitoring and evaluation to ensure full compliance with CMS Quality Measure capture, documentation, and reporting. Methodology and dashboard for continuous measure 	Advancing Care Information, Improvement Activities, Quality	All registry eligible quality measures	All available eCQMs





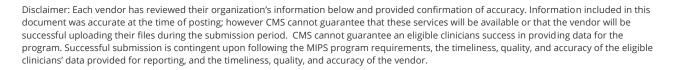
Registry Name	Contact Information	Cost	Reporting Options Supported	Services Offered	Performance Categories Supported	Quality Measures Supported	eCQMs Supported
			Supported	calculation, monitoring and benchmarking at the practice/provider levels. • Provides discounts for large group practice rates for Registry services.	Supported		





Registry Name	Contact Information	Cost	Reporting Options Supported	Services Offered	Performance Categories Supported	Quality Measures Supported	eCQMs Supported
Health Endeavors	8955 E. Pinnacle Peak Rd, Suite 103 Scottsdale, AZ 85255 480-659-8130 www.healthendeav ors.com	\$300 per provider, per year (volume discounts available)	Individual MIPS eligible clinicians, Groups	 Consulting with your team on measure set selection using QPP API interface tool. This process ensures optimal performance on selected measure set. Year-Round EHR data abstraction and integration into central qualified registry repository. Automated EHR integration option requires no end user data entry. Submission of EHR abstracted and manual keyed data (if any) to Medicare during reporting period. Claims data integration to assist in locating EHR reporting gaps in care. Comprehensive Reporting Analytics Tool Patient gaps in care: incomplete, non-performing, documentation Measure Scoring performance (using measure steward scoring methodology) Measure completion progress Analytics available at facility and individual provider (NPI) level. 	Advancing Care Information, Improvement Activities, Quality	All registry eligible quality measures	Q001, Q005, Q007, Q008, Q009, Q012, Q019, Q065, Q066, Q102, Q107, Q110, Q111, Q112, Q113, Q117, Q119, Q128, Q130, Q134, Q143, Q160, Q163, Q191, Q192, Q204, Q226, Q236, Q238, Q239, Q240, Q281, Q305, Q309, Q310, Q312, Q317, Q318, Q366, Q367, Q369, Q370, Q371, Q372, Q373, Q374, Q375, Q376, Q377, Q378, Q379, Q382

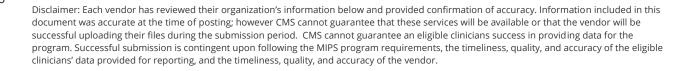






Registry Name	Contact Information	Cost	Reporting Options Supported	Services Offered	Performance Categories Supported	Quality Measures Supported	eCQMs Supported
				 Automated random audit and data validation process. Web-based education on measure set. Variety of data collection, editing and submission operational workflows. *Health Endeavors also supports numerous other P4P and reporting programs including MSSP ACO, NextGen ACO, CPC+, HEDIS, etc. 			

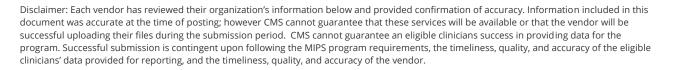






Registry Name	Contact Information	Cost	Reporting Options Supported	Services Offered	Performance Categories Supported	Quality Measures Supported	eCQMs Supported
HealthAdvanta	651 E. Townshipline Rd. Suite #572, Blue Bell, PA 19422 888-507-2988 www.healthadvanta .com	Starting at \$220 per provider	Individual MIPS eligible clinicians, Groups	 Full spectrum of QPP / MIPS services for healthcare providers Analytics software accurately calculates reporting and performance metrics Web based registry dashboard shows real time status of QPP performance, and offers drill down to provider, measure and encounter level details Performance reports provided 4 times per year and are available to the user at any time via the registry web interface Benchmark performance against historic CMS benchmark performance, against other NPIs in the TIN and against the registry average. Additional services offerings: Our team will determine the best reporting options for your practice by performing in-depth analysis of claims and/or EHR extracts, impact analysis and stakeholder interviews 	Advancing Care Information, Improvement Activities, Quality	All registry eligible quality measures EXCEPT: Q191, Q192, Q303, Q388, Q389	None







Registry Name	Contact Information	Cost	Reporting Options Supported	Services Offered	Performance Categories Supported	Quality Measures Supported	eCQMs Supported
				 Custom automation services for denominator management Custom automation of numerator quality code assignment for EHR data Facilitate vendor dialog to obtain clinical quality data Abstraction of clinical quality data by qualified HIM professionals EMR documentation template and clinical workflow optimization Custom dashboards and reports 			



Registry Name	Contact Information	Cost	Reporting Options Supported	Services Offered	Performance Categories Supported	Quality Measures Supported	eCQMs Supported
Healthcare Access San Antonio	Fredericksburg Rd, Suite 220, San Antonio, TX 78229 210-918-1357 www.hasatx.org	\$35 per month, per clinician	Individual MIPS eligible clinicians, Groups	HASA makes its Qualified Registry available to support local eligible clinicians in providing optimal patient care in compliance with CMS standards. The services that HASA provides to QPP participants are: Annual submission of EC report to CMS, Access to HASA patient portal, Access to HASA Care Coordination, Access to HASA patient viewer/portal, Access to HASA discharge alerts. Monthly support for automated data feed from EMR to HASA (does not include one time set-up fee). In order to support eligible clinicians, HASA must build data feeds from EMR and receive a copy of 837 claim files used for procedure code analysis (fees for this may vary). Below are two options for connecting to HASA: Option 1: CCDA Manual "drop" - Basic interface but less friendly workflow; typically no cost from the EMR side. (\$2700 one time) Option 2: CCDA via IHE profile - Integrate workflow into EMR for automatic community data availability (\$5000 one time) *Note that EMR fees may apply and are the responsibility of the eligible clinician	Advancing Care Information, Improvement Activities, Quality	Q001, Q005, Q006, Q007, Q008, Q012, Q065, Q066, Q110, Q111, Q112, Q113, Q117, Q119, Q128, Q130, Q134, Q163, Q204, Q226, Q236, Q238, Q240, Q309, Q310, Q312, Q317, Q318, Q369, Q373, Q374	Q001, Q005, Q006, Q007, Q008, Q012, Q065, Q066, Q110, Q111, Q112, Q113, Q117, Q128, Q130, Q134, Q26, Q236, Q238, Q240, Q309, Q310, Q312, Q317, Q318, Q369, Q373, Q374



Registry Name	Contact Information	Cost	Reporting Options Supported	Services Offered	Performance Categories Supported	Quality Measures Supported	eCQMs Supported
Healthcare Administrative Partners	112 Chesley Drive, Media, PA 19063 610-892-8889 http://www.hap usa.com	\$498 per provider, per year, plus a one-time setup fee.	Individual MIPS eligible clinicians, Groups	MIPS Quality Registry Reporting, with associated Provider Quality Report Card®. Establishment of practice profile supported through education, consulting, monitoring and feedback throughout the program reporting year.	Quality	Q021, Q023, Q076, Q130, Q145, Q146, Q147, Q195, Q225, Q359, Q361, Q364, Q405, Q406, Q420, Q436	None
Healthcare Profit Assurance, LLC	4634 Rothschild Drive, Coral Springs, FL 33067 954-272-8025 http://www.hpa- billing.com	\$120 per eligible clinician/ Per Year	Individual MIPS eligible clinicians, Groups	Data submission and also consultation services are available in order to comply with QPP and across all categories of MIPS. To get more details about our consulting services, please send us email at registry@hpa-billing.com or call us at 954-272-8025.	Advancing Care Information, Improvement Activities, Quality	All registry eligible quality measures	All available eCQMs
Ingenious Med, Inc.	400 Galleria Pkwy, Suite 1600, Atlanta, GA 30339 404-815-0862 http://ingeniousme d.com	Only available to Ingenious Med Clients at no cost	Individual MIPS eligible clinicians, Groups		Improvement Activities, Quality	All registry eligible quality measures	None



Registry Name	Contact Information	Cost	Reporting Options Supported	Services Offered	Performance Categories Supported	Quality Measures Supported	eCQMs Supported
InPracSys	2225 Lyndale Ave S Minneapolis, MN 55405 www.inpracsys.com help@inpracsys.co m sandeep.kataria@in pracsys.com	\$250 Set-up fee, plus \$100 per provider, per year	Individual MIPS eligible clinicians, Groups	Validation and submission	Advancing Care Information, Improvement Activities, Quality	All registry eligible quality measures	None
Intellicure Inc.	2700 Research Forest Drive Suite 100 The Woodlands, TX 77381 800-603-7896 www.intellicure.co m	\$200-\$7500 per provider, per year based on which pace is selected.	Individual MIPS eligible clinicians	Services include various levels of engagement within Registry Participation, Quality Reporting, Benchmarking, etc.	Advancing Care Information, Improvement Activities, Quality	All registry eligible quality measures	All available eCQMs
iPatientCare Registry	One Woodbridge Center, Suite 812 Woodbridge, NJ 07095 800-741-0981 www.ipatientcare. com Registry@ipatientca re.com	\$299 per eligible clinician, per year	Individual MIPS eligible clinicians, Groups	 Services Offered: Wide range of data collection, editing and submission services Reporting for individual providers, small and large group practices, ACOs, and health systems Support for individual as well as group reporting Performance measures and reporting options for MIPS, PCMH, ACO, MSSP, CPCI, 	Advancing Care Information, Improvement Activities, Quality	Q001, Q005, Q006, Q007, Q008, Q012, Q019, Q024, Q039, Q047, Q048, Q050, Q051, Q052, Q065, Q066, Q102, Q109, Q110, Q111, Q112, Q113, Q117, Q119, Q122, Q126, Q127, Q128, Q130, Q131, Q134, Q143, Q154, Q155, Q182, Q204, Q226, Q236, Q238, Q317, Q331, Q332,	Q001,Q005, Q007, Q008, Q012, Q019, Q065, Q066, Q102, Q110, Q111, Q112, Q113, Q117, Q119, Q128, Q130, Q134, Q143, Q204, Q226, Q236, Q238, Q317, Q370

51



Registry Name	Contact Information	Cost	Reporting Options Supported	Services Offered	Performance Categories Supported	Quality Measures Supported	eCQMs Supported
				HEDIS and other customized requirements Reporting for MIPS Quality Measures, Advancing Care Information and Improvement Activities Quality reports and analytics by provider and at practice/ACO level Automated data validation and real-time measure calculation Tools and Support: Tools for population health management, referral tracking, care coordination Flexible options for getting your data to us: web-entry, secure upload or data extraction services from your EHR Unlimited Online Training and Education Specialty Guidance Unlimited phone and email support All specialties, and all practice sizes		Q333, Q334, Q338, Q342, Q343, Q370, Q394, Q402, Q411, Q431, Q439, Q444, Q447	



Registry Name	Contact Information	Cost	Reporting Options Supported	Services Offered	Performance Categories Supported	Quality Measures Supported	eCQMs Supported
KCMPA Data Registry	Kansas City Metropolitan Physician Association, LLC 5501 NW 62 nd Terrace Suite 100 Kansas City, MO 64152 816-673-9061 www.kcmetrophysic ians.com	Included with KCMPA member-ship dues, Open to non-members \$1.00 per member/ per month.	Individual MIPS eligible clinicians, Groups		Advancing Care Information, Improvement Activities, Quality	All registry eligible quality measures	Q001, Q005, Q007, Q008, Q009, Q012, Q019, Q065, Q066, Q102, Q107, Q110, Q111, Q112, Q113, Q117, Q119, Q128, Q130, Q134, Q143,Q160, Q163, Q191, Q192, Q204, Q226, Q236, Q238, Q239, Q240, Q281, Q305, Q309, Q310, Q312, Q317, Q318, Q366, Q367, Q369, Q370, Q371, Q372, Q373, Q374, Q375, Q376, Q377, Q378, Q379, Q382



Registry Name	Contact Information	Cost	Reporting Options Supported	Services Offered	Performance Categories Supported	Quality Measures Supported	eCQMs Supported
Lightbeam Health Solutions Inc.	222 W Las Colinas Blvd, Suite 2200N, Irving, TX 75039 www.lightbeamheal th.com	Core Platform fees range from \$82 - \$250 per provider per month. Additional modules are available but not included in the pricing above. Additional modules include Care Management, Patient Engagement, HCC Coding, GPRO reporting.	Individual MIPS eligible clinicians, Groups	Project Management Include implementation of plan for purchased software, interfaces, measure installation, analytics, admin & coordinate plan changes, sign-offs, manage communications and stature reports, coordinate technical services, meet with customer, provide and manage escalation procedures. Technical Services Include setup of customer environment, hierarchy set-up and review, implementation and testing of interfaces, charts. Also any ETL, data normalization, acquisition services, measure customization, attribution customizations, configurations to require and optional modules. Training Hours to train required/optional modules and features	Improvement Activities, Quality	Q001, Q005, Q007, Q008, Q012, Q014, Q039, Q046, Q051, Q052, Q065, Q110, Q111, Q112, Q113, Q116, Q117, Q118, Q119, Q126, Q127, Q128, Q130, Q134, Q154, Q155, Q182, Q204, Q205, Q226, Q236, Q238, Q370, Q394, Q418, Q444	Q374, Q001, Q309, Q112, Q111, Q113, Q117, Q305, Q226, Q318, Q281, Q238, Q370, Q236, Q312



Registry Name	Contact Information	Cost	Reporting Options Supported	Services Offered	Performance Categories Supported	Quality Measures Supported	eCQMs Supported
Massachusetts General Physicians Organization	55 Fruit Street, Bulfinch Suite 208, Boston, MA 02114 617-726-4040 http://www.massge neral.org/mgpo	\$50 per eligible provider/ per year	Individual MIPS eligible clinicians, Groups	The MGPO Registry is a closed registry and offers data collection, analysis, validation, and submission services for affiliated practices including GPRO and individual measures.	Quality	Q001, Q006, Q039, Q110, Q111, Q112, Q113, Q128, Q134, Q154, Q236, Q317	None



Registry Name	Contact Information	Cost	Reporting Options Supported	Services Offered	Performance Categories Supported	Quality Measures Supported	eCQMs Supported
McKesson Technologies Inc.	400 Fifth Avenue, Suite 400 Waltham, MA 02451 Sales Department: 866-735-2963, Option 3	\$275-\$395 per provider, per year depending on level of services	Individual MIPS eligible clinicians, Groups	We are a large data aggregator, supporting hospital and ambulatory based EHR, PMS, Lab and Pharmacy data integration for regulatory submission and health care analytics. McKesson offers a full range of data collection and analytic services. Our services are typically offered on a fee per provider basis ranging from \$275 to \$395 depending on the level of data collection efforts and services required. Please contact us to discuss your organization's specific needs for regulatory submission to CMS.	Advancing Care Information, Improvement Activities, Quality	Q001, Q008, Q046, Q047, Q104, Q110, Q111, Q112, Q113, Q117, Q118, Q126, Q128, Q130, Q134, Q143, Q144, Q204, Q236, Q312, Q317, Q318, Q370, Q374, Q398, Q438, Q450	None





Registry Name	Contact Information	Cost	Reporting Options Supported	Services Offered	Performance Categories Supported	Quality Measures Supported	eCQMs Supported
MDinteractive	945 Concord St, Framingham, MA 01701 800-634-4731 https://mdinteractiv e.com	\$199 per provider, per year, per MIPS performance category	Individual MIPS eligible clinicians, Groups	 MDinteractive is your one-stop MIPs solution with over 17 years of quality reporting experience. Top 5 GPRO Registry; All measures available in all 3 categories; All MIPS Specialty Measure Sets; Easy-to-use online reporting tools and software; Web-form data entry and excel template uploading; Automated data validation; Real-time performance reports and benchmarking to help optimize MIPS quality scores and promote quality improvement; Other reporting options supported such as ACO, MSSP and other customized clinical quality programs; Add-on option: Clinical Data Registry and Specialized Registry for ACI - Public Health Objective. CUSTOMERS: All specialties and healthcare professions supported; All practice sizes in every state, from solo practitioners to large academic medical centers; Experienced Quality reporting for large provider groups. 	Advancing Care Information, Improvement Activities, Quality	All registry eligible quality measures	All available eCQMs





Registry Name	Contact Information	Cost	Reporting Options Supported	Services Offered	Performance Categories Supported	Quality Measures Supported	eCQMs Supported
				 SUPPORT: Exceptional customer service with unlimited phone, live chat and email support; Consultation available for MIPS planning and measure-selection; Online training available, including video tutorials. 			



Registry Name	Contact Information	Cost	Reporting Options Supported	Services Offered	Performance Categories Supported	Quality Measures Supported	eCQMs Supported
Measurease	Lazy Corporation 155 Gibbs Street Rockville, MD 20850 302-549-8218 www.thelazycompa ny.com	Starting at \$1000 per practice, per year	Individual MIPS eligible clinicians, Groups		Advancing Care Information, Improvement Activities, Quality	All registry eligible quality measures	All available eCQMs
mecosRegistry	DocToMe LLC 33rd Ave CT NW Suite 518 Gig Harbor, WA 98335 253-777-7279 www.mecoshealth.com	Free for Mecos clients	Individual MIPS eligible clinicians, Groups	 Data capturing for all measures. Real time performance feedback reports. Comparison to national benchmarks (where available) and peer-to-peer comparison. Performance gap analysis & patient outlier identification (where available). Links to targeted education, tools and resources for improvement. Performance aggregation reports at the practice and organization level. Mobile device data collection tool also available. 	Advancing Care Information, Improvement Activities, Quality	All registry eligible quality measures	All available eCQMs



Registry Name	Contact Information	Cost	Reporting Options Supported	Services Offered	Performance Categories Supported	Quality Measures Supported	eCQMs Supported
MedAmerica Registry	MedAmerica 2100 Powell Street, Suite 900, Emeryville, CA 94608 510-350-2600 http://www.medam erica.com/Expertise /EmergencyMedicin e.aspx	\$300 per provider, per year. Volume discounts available.	Individual MIPS eligible clinicians, Groups	 Support for data collection, analysis, and reporting Feedback reports with benchmarks (when available) and comparative analysis Educational webinars, online resources, regional educational symposia and workshops Opportunities for continuing medical education (CME) 	Advancing Care Information, Improvement Activities, Quality	All registry eligible quality measures	None
MediMobile, Inc.	1918 Leander Road, Georgetown, TX 78628 877-495-2070 www.medimobile.c om	Free for MediMobile members, \$250 per submission/p er year for non-members	Individual MIPS eligible clinicians, Groups	MIPS Quality measure collection through MediMobile Subscription (only for customers), MIPS Quality measure submission through Registry XML	Quality	All registry eligible quality measures	None



Registry Name	Contact Information	Cost	Reporting Options Supported	Services Offered	Performance Categories Supported	Quality Measures Supported	eCQMs Supported
Meditab Software, Inc.	2233 Watt Avenue, Suite 360, Sacramento, CA 95825 510-201-0130 www.meditab.com	\$300 per provider, per year	Individual MIPS eligible clinicians, Groups	 We offer the following services: Provide MIPS education and advisement during the reporting process Assist with applicable measures selection Track performance and progress through the report screen Analyze the data against CMS requirements for successful MIPS reporting Communicate with CMS for alternatives to prevent penalty in case the provider can't comply with the requirements Keep clients up- to-date with new options and the latest regulations Assurance: report with confidence as our system uses a validation tool from CMS to assess compliance to CMS requirements Submit the data on behalf of providers 	Advancing Care Information, Improvement Activities, Quality	All registry eligible quality measures	Q001, Q005, Q007, Q008, Q009, Q012, Q018, Q019, Q065, Q066, Q102, Q107, Q110, Q111, Q112, Q113, Q117, Q119, Q128, Q130, Q134, Q143, Q160, Q163, Q191, Q192, Q204, Q226, Q236, Q238, Q239, Q240, Q281, Q305, Q309, Q310, Q312, Q317, Q312, Q317, Q318, Q366, Q367, Q369, Q370, Q371, Q374, Q375, Q376, Q377, Q378, Q379, Q382

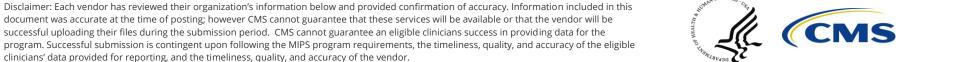


Registry Name	Contact Information	Cost	Reporting Options Supported	Services Offered	Performance Categories Supported	Quality Measures Supported	eCQMs Supported
Medrize	419 Bedford Ave, Brooklyn, NY 11211 347-319-2401 www.medrize.com	\$150 for Quality reporting only, \$450 for Quality, ACI, and IA.	Individual MIPS eligible clinicians, Groups	Base subscription: \$450 for the entire mips report, including all three performance categories. Or \$150 for each of the components. quality, improvement activity, And ACI. Base subscriptions includes a Self-service online registry for providers to submit data to CMS. Medrize will handle the data submission, data verification and communication to CMS as required. For the price of \$775 in total Medrize also offers the option to handle the entire MIPS reporting. Collecting all the data form your EHR or practice management for the minimium required 90 day period, with full support to answer all questions. Volume discounts are available. Contact MIPS@medrize.com for more information or visit http://www.medrize.com/PQRS For general Medicare physician credentialing and enrollments go to http://www.medrize.com/enrollments	Advancing Care Information, Improvement Activities, Quality	All registry eligible measures	None





Registry Name	Contact Information	Cost	Reporting Options Supported	Services Offered	Performance Categories Supported	Quality Measures Supported	eCQMs Supported
MedXpress Registry	MedXpress Registry, Division of ICS Software, Ltd. 3720 Oceanside Rd W Oceanside, NY 11572 877-624-3250 www.mipsregistry.n et	Up to \$599 per provider, per year	Individual MIPS eligible clinicians, Groups	 QPP and Specialized Registry Reporting Automated validation of your data submission against each measure specification Live fast and friendly support from a company that has been in the field for over 31 years Live chat feature available on our website 	Advancing Care Information, Improvement Activities, Quality	Q001, Q006, Q012, Q014, Q019, Q023, Q039, Q047, Q048, Q050, Q051, Q066, Q067, Q068, Q069, Q070, Q091, Q093, Q110, Q111, Q112, Q113, Q116, Q117, Q119, Q126, Q127, Q128, Q130, Q134, Q138, Q140, Q143, Q144, Q154, Q155, Q179, Q217, Q218, Q219, Q221, Q222, Q223, Q221, Q222, Q223, Q224, Q226, Q261, Q261, Q265, Q276, Q277, Q278, Q279, Q282, Q283, Q284, Q286, Q290, Q291, Q293, Q294, Q317, Q320, Q331, Q332, Q333, Q338, Q343, Q350, Q351, Q353, Q357, Q358, Q369, Q374, Q378, Q379, Q382, Q440	Q001 Q012 Q019 Q066 Q110 Q111 Q112 Q113 Q117 Q119 Q128 Q130 Q134 Q143 Q226 Q236 Q236 Q317 Q369 Q374 Q378 Q379 Q382



Registry Name	Contact Information	Cost	Reporting Options Supported	Services Offered	Performance Categories Supported	Quality Measures Supported	eCQMs Supported
Michigan Health Information Network Shared Services (MiHIN)	120 West Saginaw Hwy East Lansing, MI 48823 517-336-5714 www.mihin.org	\$150-\$300 per provider, per year	Individual MIPS eligible clinicians, Groups	MiHIN provides the ability to report once for multiple quality programs, data validation, file format conversion, and the ability to view results through dashboards. We also provides end-to-end connectivity and onboarding assistance and a help desk for technical support.	Advancing Care Information, Improvement Activities, Quality	Q001, Q005, Q007, Q008, Q009, Q012, Q018, Q019, Q065, Q066, Q102, Q107, Q110, Q111, Q112, Q113, Q117, Q119, Q128, Q130, Q134, Q141, Q143, Q160, Q163, Q191, Q192, Q204, Q226, Q236, Q238, Q239, Q240, Q281, Q305, Q309, Q310, Q312, Q317, Q318, Q366, Q367, Q369, Q370, Q371, Q372, Q373, Q374, Q375, Q376, Q377, Q378, Q379, Q382	All available eCQMs



Registry Name	Contact Information	Cost	Reporting Options Supported	Services Offered	Performance Categories Supported	Quality Measures Supported	eCQMs Supported
Mighty Oak Technology, Inc	50 9 th Street S Suite 201, Hopkins, MN Mightyoakinc.com	\$1500 for annual subscription	Individual MIPS eligible clinicians, Groups	 Quarterly consultation and review Subscription to online resources Access to live & recorded QPP focused webinars Data submission services for Chart Talk users 	Advancing Care Information, Improvement Activities, Quality	Q128, Q130, Q134, Q226, Q236, Q238, Q312, Q374, Q377	Q134, Q374, Q130, Q128, Q377, Q226, Q238, Q312, Q236
MIPS Solutions™ by Mingle Analytics	Gay De Hart: Gay.dehart@ mingleanalytics.com Daniel Mingle, MS, MD: Daniel.Mingle@ mingleanalytics.com 4B Market Square, South Paris, ME 04281 866-359-4458 www.mingleanalytic s.com hello@mingle analytics.com	MIPS Solutions Annual Essentials: \$249/EC Emphasis on minimizing penalty risk Performance: \$399/EC Best use of limited resources to be incentive eligible	Individual MIPS eligible clinicians, Groups	Comprehensive Services for the Quality Payment Program: All measures All specialties, All practice sizes: solo practitioners to large academic medical centers ACI, IA, Quality Measure selection and BI tools to optimize Final Score, maximize incentive. Easy-to-use self-service Customer Portal to track progress & performance	Advancing Care Information, Improvement Activities, Quality	All registry eligible quality measures	All available eCQMs

65



Registry Name	Contact Information	Cost	Reporting Options Supported	Services Offered	Performance Categories Supported	Quality Measures Supported	eCQMs Supported
		Enterprise: \$699/EC Full engagement for incentive optimization Ask about: -Enterprise for APMs: Full flexibility for complex organizations -Volume and group reporting discountsPartnering program		 Flexible data delivery options: Web-entry, HL-7-CDAs; 837. Claims data repurposed for registry submission Consulting services for practices and APMs. Submission support for APMS using the CMS Web Interface Data Submission Vendor (DSV) services. Quality Clinical Data Registry (QCDR) services MUSE Collaborative™ Client information exchange and education program 			
				We provide guidance and support every step of the way!			



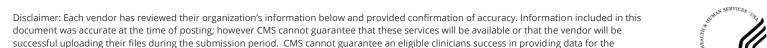
Registry Name	Contact Information	Cost	Reporting Options Supported	Services Offered	Performance Categories Supported	Quality Measures Supported	eCQMs Supported
MIPSPRO	HealthMonix 101 Lindenwood Drive Suite 430 Malvem, PA 19355 1-888-720-4100 x3 sales@healthmonix. com http://www.mipspro. com	Starting at \$229 per provider, per year. Discounts available for groups of 5+.	Individual MIPS eligible clinicians, Groups	 Real-time dashboards allow you to take control of your MIPS performance. MIPSPRO calculates your performance in real-time, across all product tiers. Dashboards give you valuable insight into your performance, and allow you to adjust to ensure you reach the highest reimbursement rates. MIPS Scoring Peer Comparisons Analytics – Group vs. Individual Reporting Data validation and support Choose your pace. Integrated Data via our API, data upload service, or through manual entry. Improvement Resources & Consulting 	Advancing Care Information, Improvement Activities, Quality	All registry eligible quality measures	All available eCQMs



Registry Name	Contact Information	Cost	Reporting Options Supported	Services Offered	Performance Categories Supported	Quality Measures Supported	eCQMs Supported
mipstips IIc	1440 Roswell Manor Circle, Roswell, GA 30076 630-839-9390 www.mipstips.com	Group practice: \$100 per eligible clinician in GPRO Individual eligible clinician: \$200	Individual MIPS eligible clinicians, Groups	 Bulk data upload functionality Monthly Dashboard showing performance by measure that need improvement Monthly Dashboard showing MIPS reporting rate by measure that need improvement Patient/Provider level data export functionality Free Real time MIPS coding assistance software when coding a chart. MIPS guarantee program: we guarantee satisfactory reporting on the condition that you follow up on our monthly feedback satisfactorily. Other conditions apply. Call for more details. 	Advancing Care Information, Improvement Activities, Quality	All registry eligible quality measures	None



Registry Name	Contact Information	Cost	Reporting Options Supported	Services Offered	Performance Categories Supported	Quality Measures Supported	eCQMs Supported
Medicine	3600 FAU Blvd, Suite 202 Boca Raton, FL 33431 561-880-2998 https://www.modm ed.com	\$360 per provider, per year (subject to change) for MIPS automation and data transmission. Modernizing Medicine may charge additional fees for data analytics and advisory services.	Individual MIPS eligible clinicians, Groups	Modernizing Medicine offers certain MIPS automation and data transmission services to its customers. Modernizing Medicine may also provide certain data analytics and advisory services related to MIPS.	Advancing Care Information, Improvement Activities, Quality	Q001, Q012, Q014, Q019, Q021, Q024, Q039, Q046, Q047, Q048, Q050, Q051, Q052, Q065, Q066, Q091, Q093, Q099, Q100, Q102, Q110, Q111, Q112, Q113, Q116, Q117, Q119, Q126, Q127, Q128, Q130, Q131, Q134, Q137, Q138, Q140, Q141, Q143, Q145, Q154, Q155, Q178, Q185, Q294, Q226, Q236, Q238, Q249, Q261, Q265, Q271, Q275, Q303, Q304, Q317, Q320, Q331, Q332, Q333, Q334, Q337, Q343, Q358, Q384, Q385, Q384, Q385, Q387, Q388, Q389, Q390, Q394, Q397, Q398, Q400, Q401, Q402, Q406, Q408, Q410, Q412, Q414, Q418, Q419, Q431, Q435, Q439	None



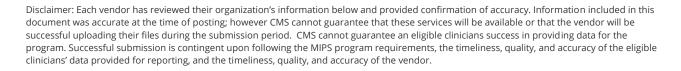
program. Successful submission is contingent upon following the MIPS program requirements, the timeliness, quality, and accuracy of the eligible

clinicians' data provided for reporting, and the timeliness, quality, and accuracy of the vendor.



Registry Name	Contact Information	Cost	Reporting Options Supported	Services Offered	Performance Categories Supported	Quality Measures Supported	eCQMs Supported
National Healthcare Quality Institute (NHQI) Inc.	265 Brookview Centre Way, Suite 400, Knoxville, TN 37919 865-693-1000 www.teamhealth.co m	No additional cost for eligible affiliated providers	Individual MIPS eligible clinicians, Groups	Registry reporting services	Advancing Care Information, Improvement Activities, Quality	All registry eligible quality measures	None
New Jersey Innovation Institute	211 Warren Street, Suite 308, Newark, NJ 07103 973-642-4055 www.njii.com	Starting at \$199 per clinician, per year. Contact NJII for a quote for: Hospital reporting, Volume discounts (50+ EPs), Data Aggregation from multiple EMRs and/or billing systems, GPRO reporting via Registry, GPRO reporting via	Individual MIPS eligible clinicians, Groups	Proudly supporting physicians, health systems, and administrators for a sixth consecutive year, NJII (formerly NJ-HITEC) introduces its new 2017 MIPS Registry. With the 2017 MIPS Registry, the New Jersey Innovation Institute (NJII) continues its mission to simplify reporting by offering an allinclusive MIPS Registry. Services: On-demand educational/planning resources including data collection templates and measure selection. Unlimited support offered via Live Help, Phone, Email, 2x/month webinars, and tutorial videos. Instant progress reports on each MIPS category.	Advancing Care Information, Improvement Activities, Quality	All registry eligible quality measures	All available eCQMS







Registry Name	Contact Information	Cost	Reporting Options Supported	Services Offered	Performance Categories Supported	Quality Measures Supported	eCQMs Supported
New York eHealth	40 Worth Street,	Web Interface, ACO, DSRIP, or other related quality programs. Base fees for Registry	Individual MIPS	 Personalized, hands-on planning and support offered. Assistance collecting data from EHR/PM, and submitting data. Custom data collection templates. NYeC provides extensive Practice Transformation services to health 	Advancing Care	All registry eligible quality measures	Q146, Q133, Q137, Q158,
Collaborative (NYeC)	New York, NY 10013 646-619-6485 http://www.nyeheal th.org supportpqrs@nyeh ealth.org	reporting are on a per Eligible Clinician basis typically in the range of \$249 - \$499 for individual measures. Ad ditional support services and group discounts are available.	eligible clinicians, Groups	systems and provider practices of all sizes. Our service offerings are both grant-based and fee for service, depending upon what services are requested. Areas of training, support and consulting services include; EHR Adoption and selection, Meaningful Use, Privacy & Security Risk Assessments, PCMH, HIE Adoption, Clinical Quality Measurement, and support for the QPP program, MACRA/MIPs. For more information refer to http://www.nyehealth.org/explanation-of-services/	Information, Improvement Activities, Quality	quality measures	Q137, Q138, Q165, Q159, Q156, Q160, Q155, Q075, Q138, Q177, Q125, Q082, Q124, Q074, Q153, Q061, Q130, Q064, Q117, Q149, Q147, Q065, Q127, Q050, Q166, Q056, Q131, Q123, Q179, Q122, Q022, Q148, Q066, Q126, Q134, Q163, Q164, Q154, Q145, Q182, Q145, Q069, Q167, Q068, Q142, Q002, Q139, Q077,

71





Registry Name	Contact Information	Cost	Reporting Options Supported	Services Offered	Performance Categories Supported	Quality Measures Supported	eCQMs Supported
							Q161, Q052,
							Q128, Q062,
							Q136, Q129,
							Q157, Q140,
							Q141, Q066,
							Q305, Q236,
							Q238, Q239,
							Q226, Q112,
							Q309, Q310,
							Q113, Q240,
							Q110, Q111,
							Q312, Q117,
							Q163, Q001,
							Q119, Q204,
							Q065, Q007,
							Q005, Q008,
							Q012, Q018,
							Q019, Q318,
							Q107, Q009,
							Q366, Q367,
							Q143, Q102,
							Q160, Q134,
							Q130, Q192,
							Q191, Q369,
							Q370, Q371,
							Q378, Q382,
							Q372, Q379,
							Q281, Q373,
							Q374, Q375,
							Q376, Q377,
							Q317

72



Registry Name	Contact Information	Cost	Reporting Options Supported	Services Offered	Performance Categories Supported	Quality Measures Supported	eCQMs Supported
NextGen Healthcare Information Systems, LLC	18111 Von Karman Avenue, Suite 700 Irvine, CA 92612 215-657-7010 http://www.next gen.com	Registry only available to NextGen EHR clients, no cost if provider shares data (non-PHI); \$250 per provider, per year if provider does not share their non-PHI data.	Individual MIPS eligible clinicians, Groups		Advancing Care Information, Improvement Activities, Quality	Q001, Q005, Q006, Q007, Q008, Q012, Q014, Q019, Q021, Q024, Q039, Q046, Q047, Q052, Q065, Q066, Q068, Q091, Q093, Q102, Q104, Q109, Q110, Q111, Q112, Q113, Q116, Q117, Q118, Q119, Q122, Q126, Q127, Q128, Q130, Q131, Q134, Q137, Q138, Q140, Q141, Q143, Q154, Q155, Q178, Q181, Q192, Q204, Q205, Q224, Q226, Q236, Q238, Q243, Q265, Q236, Q231, Q304, Q317, Q320, Q322, Q323, Q324, Q326, Q329, Q330, Q331, Q334, Q317, Q320, Q322, Q323, Q324, Q326, Q329, Q330, Q331, Q332, Q333, Q334, Q336, Q337, Q343, Q355, Q356, Q357, Q358, Q370, Q385, Q366, Q357, Q358, Q370, Q398, Q400, Q401, Q402, Q403, Q408, Q410, Q411, Q412, Q418, Q438, Q444	All available eCQMs

73



Registry Name	Contact Information	Cost	Reporting Options Supported	Services Offered	Performance Categories Supported	Quality Measures Supported	eCQMs Supported
nThrive	200 North Point Center E, Alpharetta, GA 30022 678-323-2500 www.nthrive.com	\$100-\$800 per provider/ per year, based on group size and services, e.g. automated analytics and customized education.	Individual MIPS eligible clinicians, Groups	nThrive Analytics services will help you with measure identification and score analysis across a wide array of applicable measures to your entity/entities. nThrive Education will help inform both leadership and handson clinicians of QPP opportunities and various compliance requirements. nThrive MIPS Advisory will help you identify gaps in your quality-reporting-data collection and further help define & implement automation opportunities to reduce data entry and improve current-state practice performance. nThrive QPP Advisory will work with your health system to explore APM opportunities and guide program leadership through the application process.	Advancing Care Information, Improvement Activities,	All registry eligible quality measures	All available eCQMs



Registry Name	Contact Information	Cost	Reporting Options Supported	Services Offered	Performance Categories Supported	Quality Measures Supported	eCQMs Supported
Optumus Technologies LLC	11 Deerfield Street, Suite 15551, Boston, MA www.optumus.com	\$179 per provider, per year, per MIPS performance category	Individual MIPS eligible clinicians, Groups	Submission of MIPS category specific data to CMS. Tracking reports for numerator/denominator and performance rates for each measure being submitted (Online Portal for result viewing to be available by Q4 2017; weekly securely transferred dashboard report prior to the online portal). Cost does not include professional services that may be contracted separately covering areas such as development of custom reports to extract clinical data, training on CEHRT workflows or ancillary consulting services.	Advancing Care Information, Improvement Activities, Quality	Q001, Q006, Q012, Q014, Q065, Q066, Q110, Q112, Q113, Q117, Q128, Q130, Q134, Q141, Q204, Q226, Q236, Q402, Q431, Q444	None
P3 HealthCare Solutions Inc.	9260 S Eastern Avenue, Las Vegas, NV 909-245-8351 www.p3care.com	\$220 per NPI/TIN annually for submission only	Individual MIPS eligible clinicians, Groups	Basic MIPS -Mid-level -Full MACRA compliance	Advancing Care Information, Improvement Activities, Quality	All registry eligible quality measures	None



Registry Name	Contact Information	Cost	Reporting Options Supported	Services Offered	Performance Categories Supported	Quality Measures Supported	eCQMs Supported
Pathologists Quality Registry	The College of American Pathologists 1001 G Street, NW Suite 425 Washington, DC 20001 202-354-7140 www.cap.org registry.cap.org	Member: \$299 per year Non-Member: \$799 per year	Individual MIPS eligible clinicians, Groups	Pathologist Quality Registry collects clinical data for the purpose of patient and disease tracking to foster improvement in the quality of care provided to patients. Pathologist Quality Registry platform is designed to support integration with more than 80 EHRs, LIS and PM systems. Only the required data will be periodically extracted from the LIS and used to compute clinical quality measures. Services offered under MIPS reporting: I. Quality Category: A. Quality Category: A. Quality performance dashboard i. Continuous performance feedback reports. ii. Comparison to CAP and national benchmarks (where available) and peer-to-peer comparison. iii. Performance gap analysis iv. Information on Standard practices/ tools to improve performance on supported quality measure B. Electronic submission of pathology related QPP under quality category C. Manual reporting of pathology related QPP quality measures via web tool II. IA category A. Attestation module B. Electronic submission	Improvement Activities, Quality	Q099, Q100, Q249, Q250, Q251, Q395, Q396, Q397	None





Registry Name	Contact Information	Cost	Reporting Options Supported	Services Offered	Performance Categories Supported	Quality Measures Supported	eCQMs Supported
Patient360	29 Bowdoin St Manchester, ME 04351 1-800- 537- 4473 http://patient360. com	Starting at \$299 per eligible clinician, per year. http://patient 360.com/ #pricing	Individual MIPS eligible clinicians, Groups	 QPP data submission to CMS Access to P360's PQRS live, recorded and interactive educational material Ability to submit email and online query with answers as part of group training and online Q&A Customized Integration options available P360 consultant advice regarding optimal measures available as well as individual QPP consultation 	Advancing Care Information, Improvement Activities, Quality	All registry eligible quality measures	All available eCQMs
PatientKeeper, Inc.	800 Winter Street, Suite 300 Waltham, MA 02451 781-373-6300 www.patientkeeper. com	\$200 per provider/ per year	Individual MIPS eligible clinicians, Groups	Available PatientKeeper Charge Capture Clients only. Services Offered: data collection, analysis, validation, and submission services for PatientKeeper clients including individual measures and group reporting option.	Quality	All registry eligible quality measures	None



Registry Name	Contact Information	Cost	Reporting Options Supported	Services Offered	Performance Categories Supported	Quality Measures Supported	eCQMs Supported
Persivia, Inc.	900 Chelmsford St, Tower 3, 7 th Floor Lowell, MA 01851 508-612-3872 www.persivia.com	\$499 per eligible clinician, per year	Individual MIPS eligible clinicians, Groups	Our solutions incorporate all patient data, including both clinical and claims information to enable earlier clinical interventions and manage costs. Persivia's advanced analytics and real-time clinical decision support addresses the growing need of managing complex patient populations and providing valuable insights into improving care quality. Persivia's services and products include care gap analysis, data integration, risk stratification and MU, QPP (MIPS), GPRO, CPC+,ORYX, IQR reporting including chart abstraction and eCQM to TJC and CMS. Persivia also offers MACRA/MIPS, APMs and ACO advisory services.	Advancing Care Information, Improvement Activities, Quality	All registry eligible quality measures	Q001, Q005, Q007, Q008, Q009, Q012, Q019, Q065, Q066, Q012, Q107, Q110, Q111, Q112, Q113, Q117, Q119, Q128, Q130, Q134, Q143, Q160, Q163, Q191, Q192, Q204, Q226, Q236, Q238, Q239, Q240, Q281, Q305, Q309, Q310, Q312, Q317, Q318, Q366, Q367, Q369, Q370, Q371, Q372, Q373, Q374, Q375, Q376, Q377, Q378, Q379, Q382, Q018



Registry Name	Contact Information	Cost	Reporting Options Supported	Services Offered	Performance Categories Supported	Quality Measures Supported	eCQMs Supported
Philips Wellcentive	100 North Point Center East, Suite 320, Alpharetta, GA 30022 877-295-0886 www.wellcentive.co m	\$299-\$599 annually, per provider submission, ask about volume discounts	Individual MIPS eligible clinicians, Groups	Philips Wellcentive provides comprehensive solutions for value-based care and revenue optimization, enabling focused population health management. Philips Wellcentive solutions go beyond quality reporting, combining clinical outcomes, financial and utilization outcomes, and patient experiences in the same database; a true triple aimenabled solution for a healthier population. Our solutions support manual or uploaded data entry, as well as full integration with clinical and billing vendor. Offering a complete list of Individual Measure and Measure Groups. Key Features and Benefits: Real-time benchmarking and performance feedback reports. Improve overall population health and manage quality scores. Measure optimization to ensure you have selected the highest performing measures throughout your organization. www.wellcentive.com/macra/	Advancing Care Information, Improvement Activities, Quality	All registry eligible quality measures	None





Registry Name	Contact Information	Cost	Reporting Options Supported	Services Offered	Performance Categories Supported	Quality Measures Supported	eCQMs Supported
Physician Compass	P.O. Box 628134 Middleton, WI 53562 608-444-9606 http://physiciancom pass.org	Starting at \$225 per eligible clinician, per year for individual and group practice reporting.	Individual MIPS eligible clinicians, Groups	Physician Compass utilizes a convenient data extraction process to compile data from various sources within the client organization to report MIPS on behalf of your ECs. Physician Compass supports the Group Practice Reporting Option (GPRO) and Individual Reporting for MIPS through our qualified registry.	Advancing Care Information, Improvement Activities, Quality	Q001, Q021, Q023, Q024, Q039, Q046, Q047, Q066, Q076, Q091, Q093, Q110, Q111, Q112, Q113, Q117, Q119, Q122, Q128, Q130, Q131, Q134, Q145, Q154, Q205, Q226, Q236, Q238, Q255, Q265, Q317, Q332, Q333, Q334, Q358, Q402, Q415, Q416, Q418, Q424, Q431, Q438	Q001, Q066, Q110, Q111, Q112, Q113, Q117, Q119, Q128, Q130, Q134, Q163, Q204, Q226, Q236, Q238, Q240, Q312, Q317, Q318, Q370, Q371, Q373, Q374,



Registry Name	Contact Information	Cost	Reporting Options Supported	Services Offered	Performance Categories Supported	Quality Measures Supported	eCQMs Supported
Pieran Health Registry	Pieran Health Technologies 600 Washington Avenue, Suite 100 Towson, MD 21204 240-793-4235 520-431-4646 www.mipscore.com	\$300-\$500 per provider, depending on the complexity of needs. Prices listed are subject to change and may be negotiable.	Individual MIPS eligible clinicians, Groups	Automated extraction, submission of measures, analytics, Continuous improvement	Advancing Care Information, Improvement Activities, Quality	Q001, Q005, Q007, Q008, Q012, Q019, Q039, Q046, Q048, Q050, Q052, Q065, Q066, Q102, Q110, Q111, Q112, Q113, Q117, Q119, Q122, Q126, Q127, Q128, Q130, Q131, Q134, Q143, Q154, Q155, Q182, Q191, Q192, Q204, Q225, Q226, Q236, Q238, Q317, Q357, Q370, Q394, Q408, Q431, Q442, Q444, Q447	Q066, Q236, Q238, Q226, Q112, Q113, Q110, Q111, Q117, Q001, Q119, Q204, Q065, Q007, Q005, Q008, Q012, Q019, Q143, Q102, Q134, Q130, Q128, Q192, Q191, Q370,
DMq	pMDsoft, Inc. San Francisco, CA 800-587-4989 www.pmd.com	\$395 or less per provider, per year. Volume discounts are available for practices with more than 5 providers.	Individual MIPS eligible clinicians, Groups	pMD gives medical practices a simplified solution to meet CMS' MIPS requirements. pMD's registry reporting tools are reliable and incredibly easy to use, and are backed by unparalleled customer support. Groups can upload their data at any point in the year and receive data validation and real-time feedback on their progress. Monitor your performance metrics using pMD's dynamic MIPS dashboard and advanced reporting tools. pMD can support all official CMS MIPS measures. pMD's friendly and knowledgeable	Advancing Care Information, Improvement Activities, Quality	All registry eligible quality measures	None

81



Registry Name	Contact Information	Cost	Reporting Options Supported	Services Offered	Performance Categories Supported	Quality Measures Supported	eCQMs Supported
				support team provides assistance with selecting the most applicable measures for your practice or specialty and helps you stay informed on new measures and regulations. Dynamic MIPS Dashboard allows you to drill down into each measure per provider to manage and track performance: User-friendly step-by-step data entry tool allows you to save your work and come back Dedicated customer support team to personally answer your questions Automatic detection of qualifying patients for each measure based on billing and demographic data			



Registry Name	Contact Information	Cost	Reporting Options Supported	Services Offered	Performance Categories Supported	Quality Measures Supported	eCQMs Supported
PMI Registry	Professional Management Inc. 9900 Franklin Square Drive, Suite B, Nottingham, MD 21236 410-931-0400 www.pmi-web.com	PMI registry services is only available to PMI medical billing customers, for no charge.	Individual MIPS eligible clinicians, Groups		Improvement Activities, Quality	All registry eligible quality measures	None
Powell Healthcare Consultants	5 S Main Street, Sugarloaf, PA 18249 570-788-8663 www.powellhealthc onsulting.com	Starting at \$220 per provider, per year	Individual MIPS eligible clinicians, Groups	Services included in Cost: Full spectrum of QPP / MIPS services for healthcare providers; Analytics software accurately calculates reporting and performance metrics; Web based registry dashboard shows real time status of QPP performance, and offers drill down to provider, measure and encounter level details; Performance reports provided 4 times per year. Current performance dashboard is available to the user via web- based interface. Additional services offerings: Our team will determine the best reporting options for your practice by performing in-depth analysis of claims and/or EHR extracts, impact	Advancing Care Information, Improvement Activities, Quality	Q001, Q005, Q006, Q007, Q008, Q009, Q012, Q014, Q018, Q009, Q012, Q023, Q024, Q032, Q039, Q043, Q044, Q046, Q047, Q051, Q052, Q065, Q066, Q067, Q068, Q069, Q070, Q076, Q091, Q093, Q099, Q100, Q102, Q104, Q107, Q109, Q110, Q111, Q112, Q113, Q116, Q117, Q118, Q119, Q122, Q126, Q127, Q128, Q130, Q131, Q134, Q137, Q138, Q144, Q145, Q143, Q144, Q145, Q146, Q147, Q154, Q155, Q156, Q160, Q163, Q164, Q165,	None





Registry Name	Contact Information	Cost	Reporting Options Supported	Services Offered	Performance Categories Supported	Quality Measures Supported	eCQMs Supported
				analysis and stakeholder interviews; Custom automation services for denominator management; Custom automation of numerator quality code assignment for EHR data; Facilitate vendor dialog to obtain clinical quality data; Abstraction of clinical quality data by qualified HIM professionals EMR documentation template and clinical workflow optimization; Custom dashboards and reports		Q166, Q167, Q168, Q176, Q177, Q178, Q179, Q180, Q181, Q182, Q185, Q187, Q217, Q218, Q221, Q222, Q223, Q224, Q225, Q226, Q236, Q239, Q240, Q251, Q254, Q255, Q257, Q258, Q259, Q260, Q261, Q262, Q263, Q264, Q265, Q268, Q271, Q275, Q276, Q277, Q278, Q279, Q281, Q282, Q283, Q284, Q283, Q284, Q283, Q284, Q283, Q284, Q283, Q284, Q283, Q284, Q283, Q291, Q291, Q293, Q291, Q291, Q293, Q291, Q291, Q293, Q294, Q305, Q309, Q310, Q312, Q317, Q318, Q320, Q321, Q322, Q323, Q324, Q325, Q326, Q327, Q328, Q329, Q330, Q331, Q332, Q333, Q334, Q335, Q336, Q337, Q338, Q344, Q345, Q346, Q347, Q348, Q350, Q351, Q352, Q353, Q354, Q355, Q356, Q357, Q358, Q359, Q360, Q361, Q362, Q363,	





Registry Name	Contact Information	Cost	Reporting Options Supported	Services Offered	Performance Categories Supported	Quality Measures Supported	eCQMs Supported
						Q364, Q366, Q367, Q369, Q370, Q371, Q372, Q373, Q374, Q375, Q376, Q377, Q378, Q379, Q382, Q383, Q384, Q385, Q386, Q397, Q391, Q392, Q393, Q394, Q395, Q400, Q401, Q402, Q403, Q404, Q405, Q407, Q408, Q409, Q411, Q412, Q413, Q414, Q415, Q416, Q417, Q418, Q419, Q420, Q421, Q422, Q423, Q424, Q425, Q426, Q427, Q428, Q429, Q430, Q431, Q432, Q433, Q434, Q435, Q436, Q437, Q438, Q439, Q441, Q442, Q443, Q444, Q445, Q446, Q447, Q448, Q449, Q450, Q451, Q450, Q451, Q452, Q453, Q454, Q455, Q456, Q457, Q458	





Registry Name	Contact Information	Cost	Reporting Options Supported	Services Offered	Performance Categories Supported	Quality Measures Supported	eCQMs Supported
Practice Insights (McKesson Specialty Health)	10101 Woodloch Forest Drive The Woodlands, TX 77380 800-482-6700 http://bit.ly/ mckanalytics	Starting at \$500 per clinician, per year	Individual MIPS eligible clinicians, Groups	Acquisition of information from source systems, measure performance calculations, reporting, submission to regulatory body.	Improvement Activities, Quality	Q047, Q104, Q110, Q128, Q130, Q134, Q143, Q144, Q226, Q236, Q238, Q374, Q450, Q451, Q452, Q457	Q226, Q110, Q143, Q130, Q236, Q238, Q128, Q134, Q374
Premier Healthcare Solutions, Inc.	13034 Ballantyne Corporate Place, Charlotte, NC 28277 1-877-509-7774 www.mipswizard.or g www.premierinc.co m	\$299-\$499 per year	Individual MIPS eligible clinicians, Groups	 MIPSwizard™- like TurboTax® for MIPS Self-service online tool for solo providers and groups of any size. Step-by-step guide to rapidly collect, validate and submit quality measure results to CMS. Web form data entry and excel upload Cost: Beginning at \$299/Unique Clinician/TIN/year; volume discounts available; society/partner discounts available- see www.mipswizard.org (OPTIONAL) Premier's Clinician Performance Management (CPM) 	Advancing Care Information, Improvement Activities, Quality	All registry eligible quality measures	All available eCQMs



Registry Name	Contact Information	Cost	Reporting Options Supported	Services Offered	Performance Categories Supported	Quality Measures Supported	eCQMs Supported
				 One data feed to satisfy MIPS reporting (supporting all MIPS measures all eCQMs) Continuous measure calculation with online dashboard for benchmarking and monitoring the patient outlier, provider, practice Quality measure scoring & analysis, feedback & benchmark reports and submission Supporting group practices, IDNs, systems, EHRs, and ACOs TurboTax is a registered mark of Intuit, Inc. 			



Registry Name	Contact Information	Cost	Reporting Options Supported	Services Offered	Performance Categories Supported	Quality Measures Supported	eCQMs Supported
Psychiatric Patient Registry Online (PsychPRO)	1000 Wilson Blvd, Arlington, VA www.psychiatry.org	No cost for American Psychiatric Association members. Free for non- members for 2017, with added cost starting in 2018.	Individual MIPS eligible clinicians, Groups	I. Quality Category: A. Quality performance dashboard: i. Continuous performance feedback reports. ii. Comparison to registry and national benchmarks (where available) and peer-to-peer comparison. iii. Performance gap analysis iv. Information on Standard practices/ tools to improve performance on supported quality measure B. Electronic submission of measures under quality category C. Manual reporting of quality measures via web tool II. Advancing Care Information (ACI): A. Attestation module B. Electronic submission III. Improvement Activity (IA): A. Attestation module B. Electronic submission C. Optional Modules to qualify and complete for additional IA activities: a. Patient Reported Outcome module, b. Care Plan Module, c. Practice Improvement Activity Module d. Patient portal	Advancing Care Information, Improvement Activities, Quality	Q009, Q047, Q107, Q128, Q130, Q134, Q154, Q155, Q182, Q226, Q239, Q281, Q282, Q305, Q366, Q367, Q370, Q371, Q382, Q383, Q391, Q402, Q411, Q414, Q431	Q128, Q130, Q134, Q226, Q370



Registry Name	Contact Information	Cost	Reporting Options Supported	Services Offered	Performance Categories Supported	Quality Measures Supported	eCQMs Supported
Pulse Qualified Registry	Pulse Systems Inc. 3020 North Cypress Street, Suite 200 Wichita, KS http://www.pulseinccom	\$395 per provider, per year	Individual MIPS eligible clinicians	Includes program requirement assistance, submission of data to CMS. Additional consultation available at \$275 per hours.	Advancing Care Information, Improvement Activities, Quality	All registry eligible quality measures	All available eCQMs
Quality Oncology Practice Initiative (QOPI)	American Society of Clinical Oncology (ASCO) 2318 Mill Road, Suite 800, Alexandria, VA 22314 571-483-1660 http://www.institute forquality.org/	Free to register if at a minimum there is a single ASCO member in a practice with the same TIN	Individual MIPS eligible clinicians, Groups	MIPS Submission	Improvement Activities, Quality	Q102, Q104, Q130, Q143, Q226, Q250, Q317, Q449, Q450, Q451, Q452, Q453, Q457	None



Registry Name	Contact Information	Cost	Reporting Options Supported	Services Offered	Performance Categories Supported	Quality Measures Supported	eCQMs Supported
Quantician	2121 W Imperial Hwy, #E319, La Habra, CA 1-800-425-6576 www.quantician.co m	\$99 per provider, per month, plus \$600 one time set up fee	Individual MIPS eligible clinicians, Groups	Optimized MIPS CPS score estimated from all available measures. QPP measures calculated daily and available for feedback. Tailored recommendations derived for each provider to improve score.	Advancing Care Information, Improvement Activities, Quality	All registry eligible quality measures	All available eCQMs



Registry Name	Contact Information	Cost	Reporting Options Supported	Services Offered	Performance Categories Supported	Quality Measures Supported	eCQMs Supported
QVH Systems MIPS Monitor	QVH Systems LLC 1437 S. Boulder Ave, Suite 1030 Tulsa, OK 74119 844-459-7847 www.qvhsystems.c om	\$179 per eligible clinician, per MIPS category, per year- Discounts available	Individual MIPS eligible clinicians, Groups	QVH Systems is committed to helping physicians and other clinicians in all modes of practice successfully transition to value-based payment systems. Our solutions are designed for affordability and ease of use and to support all population health programs. MIPS services include: MIPS Navigator - an easy to use tool for creating a practice specific plan to maximize MIPS performance scores MIPS Monitor - an easy to use registry for executing on the MIPS Navigator plan All specialties and health professions solo to multi-specialty practice, IPA or ACO Flexible data entry options - web-form, secure data upload, claims and HL7 standard data extraction	Advancing Care Information, Improvement Activities, Quality	All registry eligible quality measures	All available eCQMs



Registry Name	Contact Information	Cost	Reporting Options Supported	Services Offered	Performance Categories Supported	Quality Measures Supported	eCQMs Supported
QVision Healthcare LLC	317 George Street, Suite 320, New Brunswick, NJ 08901 732-993-6228 www.qvisionhealthc are.com	\$110 per provider/ per year	Individual MIPS eligible clinicians, Groups	Experience consultants are also available in order to ensure your compliance with MIPS-2017 across all three categories of MIPS: Quality, Improvement activities and Advance care information Qvision Healthcare also supports other P4P and reporting programs, including, ACO, CPCI, HEDIS, PCMH etc. For more details and volume discount, please contact us at registry@qvisionhealthcare.com.	Advancing Care Information, Improvement Activities, Quality	All registry eligible quality measures	All available eCQMs



Registry Name	Contact Information	Cost	Reporting Options Supported	Services Offered	Performance Categories Supported	Quality Measures Supported	eCQMs Supported
R C McLean & Associates Inc.	210 North Tustin Avenue Santa Ana, CA 92705 714-347-1000 rcmclean.com	\$300 per eligible clinician, per year	Individual MIPS eligible clinicians, Groups	Support data collection, analysis and reporting. Feedback reports with benchmarks and comparative analyses. Ongoing audits with continuing education to ensure the accuracy of the data reported.	Improvement Activities, Quality	Q044, Q047, Q076, Q130, Q404, Q424, Q426, Q427, Q430	None
REG-ENT the American Academy of Otolaryngology - Head and Neck Surgery Foundation Clinical Data Registry	1650 Diagonal Road, Alexandria, VA www.entnet.org	The cost to participate in REG-ENT requires membership in AAO-HNS; a one-time application fee of \$250 per clinician and a yearly subscription	Individual MIPS eligible clinicians, Groups	Quality Category: The core products and services of REG-ENT are quarterly performance measure adherence reports for individual providers and practices and the REG-ENT Registry quality performance dashboard. These regular performance reports coupled with the performance dashboard provide measure calculation at both the practice location and individual clinician provider level and include national averages for benchmarking. This ensures that	Advancing Care Information, Improvement Activities, Quality	Q023, Q046, Q047, Q065, Q066, Q091, Q093, Q110, Q111, Q128, Q130, Q131, Q154, Q155, Q226, Q238, Q265, Q276, Q277, Q278, Q279, Q317, Q331, Q332, Q333, Q334, Q355, Q356, Q357, Q358, Q398, Q402, Q404, Q408, Q412, Q414, Q431, Q435	Q065, Q066, Q110, Q111, Q128, Q130, Q226, Q238, Q317

93



Registry Name	Contact Information	Cost	Reporting Options Supported	Services Offered	Performance Categories Supported	Quality Measures Supported	eCQMs Supported
		fee of \$295 per clinician.		the quality care for each individual provider is adequately benchmarked against other providers and against performance rates at multiple levels of aggregation. REG-ENT will report QPP measures to CMS. Other services offered under this category include: • Comparison to registry and national benchmarks (where available) and peer-to-peer comparison. • Individual and practice performance gap analysis • Electronic submission of measures under the quality category • Manual reporting of quality measures via web-based tool Advancing Care Information (ACI) Category • Attestation module • Electronic submission Improvement Activity (IA) category • Attestation module • Electronic submission			

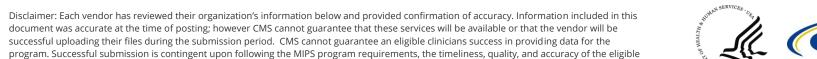




Registry Name	Contact Information	Cost	Reporting Options Supported	Services Offered	Performance Categories Supported	Quality Measures Supported	eCQMs Supported
Registry One	1713 East 200 N Spanish Fork, UT 84660 801-361-6277 http://www.registry one.net	\$200-\$300 per provider, per year. Group discounts available.	Individual MIPS eligible clinicians, Groups	 Quarterly feedback reports Simplified measure specifications Step-by-step program navigation and customer support Data submission to CMS All quality measures supported 	Advancing Care Information, Improvement Activities, Quality	All registry eligible quality measures	All available eCQMs



Registry Name	Contact Information	Cost	Reporting Options Supported	Services Offered	Performance Categories Supported	Quality Measures Supported	eCQMs Supported
ReportingMD	1294 Route 11, Unit 3 P.O. Box 1014 Georges Mills, NH 03751 888-783-5280 www.reportingmd.com	Starting at \$249 per eligible clinician, per year	Individual MIPS eligible clinicians, Groups	ReportingMD has been a qualified registry, since the inception of the PQRS program. We report all applicable data submission pathways with a 100% success rate. We are ONC EHR Certified for all 64 eCQM's. Manage your patients for MIPS and all APMs including; CPC+, ACO models, and other P4P programs like HEDIS and PCMH using one application. Our implementation process is the fastest in the industry and all products come with programmatic support to successfully guide you through to submission. Our products can be viewed at http://www.reportingmd.com/products.html . Total Outcomes Management (TOM™): Ideal for large practices needing a population health solution that receives data from EHR's, Lab's, PMS's, and other applications to our secure client web portal. TOM™ defines the gaps in care needed to successfully manage patient care, identify process improvement opportunities and facilitate the adoption of evidence-based	Advancing Care Information, Improvement Activities, Quality	All registry eligible quality measures	All available eCQMs



clinicians' data provided for reporting, and the timeliness, quality, and accuracy of the vendor.



Registry Name	Contact Information	Cost	Reporting Options Supported	Services Offered	Performance Categories Supported	Quality Measures Supported	eCQMs Supported
				medicine, thus changing the way physicians practice. This solution provides the ability to manage singular or multiple TINs for GPRO or individual EPs. Interfaces available for all EHRs. Medical Informatics Calculator (MIC): Our MIC product is primarily designed for solo EPs, GPRO, or small group practices that report on any of the three performance categories under MIPS. Contact us for a demo and customized pricing. Make reporting easy by using ReportingMD, the one company for all QPP programs with all submission pathways. Volume discounts available.			

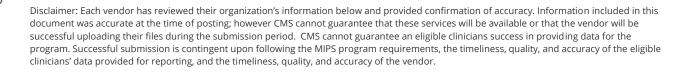


Registry Name	Contact Information	Cost	Reporting Options Supported	Services Offered	Performance Categories Supported	Quality Measures Supported	eCQMs Supported
Rheumatology Clinical Registry	American College of Rheumatology 2200 Lake Boulevard NE, Atlanta, GA 30319 404-633-3777 http://www.rheuma tology.org/l-AM- A/Rheumatologist/R	\$249 per provider, per year	Individual MIPS eligible clinicians	 Access to the RCR MIPS data submission portal Customer support with registration and data entry Three validation checks prior to data submission Submission of MIPS data to CMS Technical support for issues encountered with registration, 	Quality	Q128, Q131, Q176, Q177, Q178, Q179, Q180	Rheumatology Clinical Registry
	egistries/RCR			data entry			



Registry Name	Contact Information	Cost	Reporting Options Supported	Services Offered	Performance Categories Supported	Quality Measures Supported	eCQMs Supported
Roji Health Intelligence LLC	641 W. Lake Street, Suite 103, Chicago, IL 60661 312-258-8004 https://rojihealthint el.com/	The Roji Health Intelligence Registry pricing has equivalent per provider rates starting at \$500 for groups from 16-40 providers, and may be considerably lower based on volume. Supplemental fees apply for customization s of large scale enterprises to incorporate extra layers of organizational analytics and meet non- MIPS reporting needs	Individual MIPS eligible clinicians, Groups	The Roji Health Intelligence Registry is our economical solution to meeting basic MACRA MIPS Quality Reporting and Performance Improvement attestation requirements, while providing the most comprehensive, state-of-the-art Registry capability. The Roji Health Intelligence Registry supports measurement and reporting for all specialties and all available measures, whether you report individually or as a group. We aggregate your data to identify eligible patients for measures and populate measure information, without additional work from you. The company, formerly known as ICLOPS, was one of the first Registries approved by CMS and has been reporting on behalf of providers since 2008. Large, complex multi-specialty or single specialty groups are our strong suit, and we blend technology and consultation services to make our clients successful. Roji Health Intelligence offers its Registry-based Quality Reporting and Clinical Performance Improvement Attestation Services on a total platform basis based on the number of groups, data sources, and providers.	Advancing Care Information, Improvement Activities, Quality	All registry eligible quality measures	Q001, Q005, Q007, Q008, Q009, Q012, Q019, Q065, Q066, Q102, Q107, Q110, Q111, Q112, Q113, Q117, Q119, Q128, Q130, Q134, Q143, Q160, Q163, Q191, Q192, Q204, Q226, Q236, Q238, Q239, Q240, Q281, Q305, Q309, Q310, Q312, Q317, Q318, Q366, Q367, Q369, Q370, Q371, Q372, Q373, Q374, Q375, Q376, Q377, Q378, Q379, Q382







Registry Name	Contact Information	Cost	Reporting Options Supported	Services Offered	Performance Categories Supported	Quality Measures Supported	eCQMs Supported
Seva Health Inc.	25050 Riding Plaza, Suite 130-656 South Riding, VA 20152 703-957-9217 registry@sevahealt h.com https://registry.seva health.com	\$150-\$200 for reporting per provider, per year. Discounts available for large group practices.	Individual MIPS eligible clinicians, Groups	 Easy and efficient methods for reporting individual/group data. Analytical suggestions for selecting measures based on EP's specialty/health domain. Projected MIPS score indicator of Quality, ACI and IA per reporting for earning better incentive. 24x7 support for any assistance. Effective education material for swift reporting. We support importing data from excel, PDF, QRDA or any other electronic format. Manual data entry option for individual/group. 	Advancing Care Information, Improvement Activities, Quality	All registry eligible quality measures	None



Registry Name	Contact Information	Cost	Reporting Options Supported	Services Offered	Performance Categories Supported	Quality Measures Supported	eCQMs Supported
Sovereign PQRS Registry	Sovereign Medical Services, Inc. 85 Harris Town Rd, Glen Rock, NJ 07452 201-830-2288 http://sovereignhea Ithmedicalgroup.co m	\$350 per provider/ per NPI	Individual MIPS eligible clinicians, Groups	 Self-service online tool for solo providers and groups of any size. Step-by-step guide to rapidly collect, validate and submit results to CMS. Monthly Updated Provider Performance Dashboard Bespoke services may also be available at an additional fee for complex/challenging data extraction scenarios (subject to data quality requirements) 	Advancing Care Information, Improvement Activities, Quality	Q001, Q005, Q006, Q007, Q008, Q012, Q019, Q039, Q046, Q047, Q048, Q050, Q051, Q051, Q052, Q091, Q093, Q110, Q111, Q112, Q113, Q116, Q117, Q118, Q119, Q122, Q126, Q127, Q128, Q130, Q131, Q134, Q137, Q138, Q144, Q155, Q178, Q181, Q182, Q185, Q204, Q217, Q218, Q226, Q236, Q238, Q249, Q251, Q265, Q263, Q264, Q265, Q268, Q317, Q320, Q322, Q325, Q335, Q336, Q337, Q342, Q343, Q358, Q390, Q397, Q398, Q431	Q110, Q111, Q128, Q130, Q134, Q226, Q236, Q238, Q374



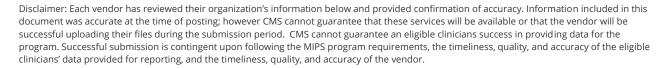
Registry Name	Contact Information	Cost	Reporting Options Supported	Services Offered	Performance Categories Supported	Quality Measures Supported	eCQMs Supported
Specialty Benchmarks Registry	49 Farm View Drive, Suite 301 New Gloucester, ME 04260 Contact: Frederick Brown Email: fred.brown@special tybenchmarks.com 207-688-8486 www.specialtybenc hmarks.com	\$225 per provider, per year. Fees reduced for services clients.	Individual MIPS Eligible Clinicians		Improvement Activities, Quality	Q014, Q044, Q076, Q185, Q191, Q192, Q271, Q275, Q303, Q304, Q320, Q343, Q388, Q389, Q390, Q404, Q424, Q426, Q427, Q430	None
SpectraMedix eMeasures360 Registry	174 Nassau Street, Suite 104 Princeton, NJ 08512 609-336-7733 x313 http://www.spect ramedix.com	\$199-\$599 per eligible clinician, based on services offered. Consulting services are priced separately.	Individual MIPS eligible clinicians, Groups	As a leader in quality reporting, performance improvement and analytics, SpectraMedix has the technology and expertise to guide you through the entire process of implementing MIPS, including complying with all MIPS categories. SpectraMedix eMeasures360™ Registry, complimented by our Consultation Services, will streamline the transition to MIPS and maximize payments for your organization by enabling you to: Consult with our MIPS experts to assess your MIPS readiness Determine which clinicians are eligible for MIPS	Advancing Care Information, Improvement Activities, Quality	All registry eligible quality measures	All available eCQMs





Registry Name	Contact Information	Cost	Reporting Options Supported	Services Offered	Performance Categories Supported	Quality Measures Supported	eCQMs Supported
				 Identify appropriate measures for MIPS and data requirements for reporting from the library of MIPS Quality Measures and EP eCQMs. Integrate required data from multiple sources and apply data governance Calculate and validate measures for DSV or Qualified Registry or QCDR reporting Continually track performance to manage and improve quality utilizing advanced dashboards and reports Utilize role-based secured cloud hosted web portal access including access for providers Training, education sessions, client support, SME consulting, data interface support and audit support. Forecast potential incentives using our MIPS payment calculator. 			







Registry Name	Contact Information	Cost	Reporting Options Supported	Services Offered	Performance Categories Supported	Quality Measures Supported	eCQMs Supported
Suncoast RHIO Inc.	5900 Pan American Blvd, Suite 201 North Port, FL 34287 1-855-MIPS-EHR or 1-855-647-7347 info@SuncoastRHIO .org www.suncoastRHIO .com	\$100-\$500 per provider, per year, plus third party charges if any. Discounts are available for larger practices and for Clinicians who have needs for "submission only" services through a Qualified Registry. Call for details.	Individual MIPS eligible clinicians, Groups	Costs apply to quality component of QPP. We also offer registry services for the QPP Advancing Care Information and Clinical Improvement Activities Categories, plus ancillary activities such as: consulting; HIE Direct; Security Risk Assessment; APM formation and support services; and full HIPAA compliance within QPP. These may require us to offer 3rd party all-inclusive solutions made up of partner products and services at discounted prices. For the transition phase of 2017 Quality Reporting, services are available in each level of "Pick Your Pace": Standard Package for Quality Category Reporting: Includes guidance and support with measures determination* and data collection processes, data collection tools; analysis of data for optimal value and merit-based performance; validation of data accuracy; Quality Measures submission; general feedback before and after submission; communication with CMS as needed.	Advancing Care Information, Improvement Activities, Quality	All registry eligible quality measures	Registry: Q001, Q005, Q007, Q008, Q012, Q019, Q065, Q066, Q102, Q110, Q111, Q128, Q130, Q134, Q143, Q191, Q192, Q204, Q226, Q236, Q238, Q317, Q370 EHR: Q009, Q018, Q107, Q160, Q163, Q239, Q240, Q281, Q305, Q309, Q310, Q312, Q318, Q366, Q367, Q369, Q371, Q372, Q373, Q374, Q375, Q376, Q377, Q378, Q379, Q382

104



Registry Name	Contact Information	Cost	Reporting Options Supported	Services Offered	Performance Categories Supported	Quality Measures Supported	eCQMs Supported
				 \$350.00 per provider for Full Pace \$250.00 per provider for Partial Pace \$100.00 per provider for Test Pace (Measures predetermined by client) *Advanced Assistance with Measures Determination (sometimes needed for providers with no previous experience in Quality reporting) is available for an additional fee of up to \$150.00 per provider. We also offer customized education, training, consultation, and support services for other QPP Categories and other Quality Reporting Programs, with fees based on client needs. 			



Registry Name	Contact Information	Cost	Reporting Options Supported	Services Offered	Performance Categories Supported	Quality Measures Supported	eCQMs Supported
SupportMed Data Analytics & Registry	SupportMed Data Analytics & Registry 6003 23 rd Drive West, Suite 100, Everett, WA, 98203 425-407-1000 www.supportmed.com	No cost to SupportMed revenue cycle & practice management clients. For non-revenue cycle clients, \$1,000 per provider annually.	Individual MIPS eligible clinicians, Groups	We offer a full range of data collection, data analytics, and Quality Reporting warehousing & data aggregation services for healthcare providers in the specialties of anesthesia & pain management across hospital, private practice, and ACO settings. We tailor our services to support customer's unique interface requirements and analytical support needs through error-free QPP submittal & reporting.	Advancing Care Information, Improvement Activities, Quality	All registry eligible quality measures	All available eCQMs
SwedishAmerican Medical Group	903 3 rd Avenue Rockford, IL 61104 Attn: DABI www.swedishameri can.org	Available to only Swedish American Medical Group providers at no charge	Groups		Quality	All registry eligible quality measures	None



Registry Name	Contact Information	Cost	Reporting Options Supported	Services Offered	Performance Categories Supported	Quality Measures Supported	eCQMs Supported
The Advisory Board Company's Crimson 360 Quality Reporting	2445 M St. NW Washington, DC 20037 202-266-5600 www.advisory.com	Low end: \$45,000 (one time initiation-first year only); \$96,000 per year: based on # of lives and measures (\$0.10/PMPM). No Charge to Pop Health Quality Members	Individual MIPS eligible clinicians, Groups		Quality	All registry eligible quality measures	None
Unlimited Systems Cancer Specialist Registry	Unlimited Technology Systems, LLC 5905 Galbraith Rd, Suite 8000 Cincinnati, OH 45236 513-821-4222 http://www.g4studio.com	\$1,300 per eligible clinician, per year. Or \$650 per eligible clinician, with contingent fee.	Individual MIPS eligible clinicians, Groups	MIPS coaching with Unlimited Systems provides a comprehensive and tailored solution for MIPS reporting.	Advancing Care Information, Improvement Activities, Quality	All registry eligible quality measures	Q102, Q112, Q113, Q130, Q226, Q309, Q317, Q374, Q143

107

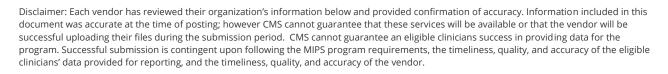


Registry Name	Contact Information	Cost	Reporting Options Supported	Services Offered	Performance Categories Supported	Quality Measures Supported	eCQMs Supported
Venous Patient Outcome Registry	Heart and Vascular Outcomes Research Institute 100 Cummings Center, Suite 124A Beverly, MA 01915 978-927-7800 www.hvori.org	\$495 per eligible clinician, per year	Individual MIPS eligible clinicians	Technical support and submission of MIPS data to CMS	Quality	All registry eligible quality measures	Q130, Q128



Registry Name	Contact Information	Cost	Reporting Options Supported	Services Offered	Performance Categories Supported	Quality Measures Supported	eCQMs Supported
WebPT, Inc.	625 South 5 th St, Phoenix, AZ 85004 866-221-1870 www.webpt.com	\$399 annually for the first clinic and then \$99 annually per clinic for each additional clinic after the first. This amount is invoiced annually at the start of the reporting period.	Individual MIPS eligible clinicians, Groups	WebPT is a web-based electronic medical record (EMR) for physical, occupational, and speech therapists. WebPT's QPP registry is integrated with its documentation platform, which means users report QPP measures directly within the patient record. WebPT then aggregates that data, compiles it into a digital form, and submits it to CMS. Essentially, WebPT handles the majority of QPP for its customers.	Quality	Q126, Q127, Q128, Q130, Q131, Q134, Q154, Q155, Q181, Q182, Q226	None







Registry Name	Contact Information	Cost	Reporting Options Supported	Services Offered	Performance Categories Supported	Quality Measures Supported	eCQMs Supported
Xpio Health	3118 Judson St., Suite 498 Gig Harbor, WA 98335 253-651-7482 www.xpiohealth .com	Cost range from \$300-\$900 per eligible clinician, per year.	Individual MIPS eligible clinicians, Groups	Xpio Health is a Behavioral Health registry and provides CQM solutions integrated with behavioral health and public health EHR systems. Xpio Health offers bench-marking, analytics, and quality management reports to members and collaborates with the Behavioral Health community on measures relevant to behavioral health, psychology, psychiatry, chemical dependency, and crisis management.	Advancing Care Information, Improvement Activities, Quality	Q110, Q128, Q130, Q134, Q154, Q155, Q226, Q236, Q238, Q282, Q283, Q284, Q286, Q288, Q317, Q325, Q370, Q383, Q391, Q402, Q411, Q414, Q431	Q001, Q107, Q110, Q111, Q128, Q130, Q134, Q226, Q236, Q238, Q239, Q240, Q317, Q366, Q367, Q374, Q382





Registry Name	Contact Information	Cost	Reporting Options Supported	Services Offered	Performance Categories Supported	Quality Measures Supported	eCQMs Supported
Zirmed	888 West Market Street, Louisville, CA 40202 www.zirmed.com	Base fee of \$350 per provider for up to 1,000 patients. Provider patient volumes over 1,000 will incur additional costs over the base fee as outlined below: 1,001-2,000: \$250 2,001-3,000: \$200 >3,001: \$150 for each additional 1,000 patient increment Claims data is included in base fee schedule. Additional data source integration is priced	Groups	Ability to support multiple quality reporting programs such as Medicare MIPS, ACO, California P4P, Hedis and Star Full Quality Measure Management to include the following: Identification of qualified patients (measure denominators) Ability to automatically satisfy quality measure when ongoing claim and clinical data feeds available (measure numerators) Option to manually enter data not provided through data feeds Access to quality care gap reports through the webbased platform. Includes the ability to sync with the daily office schedule to address gaps at time of service. Quality Measure progress reports, analytics and scorecards available at the practice and provider levels Submission to CMS Ability to support successful performance in value based contracts by providing a full	Quality	All registry eligible quality measures	None

111



Registry Name	Contact Information	Cost	Reporting Options Supported	Services Offered	Performance Categories Supported	Quality Measures Supported	eCQMs Supported
		between \$500-1,500 per month depending on the source and format of the data.		suite of additional performance management solutions. Please visit ZirMed.com for additional information. • Pricing based on total patient volume and bundled with other services. Please contact Holly Taylor at (502) 216-5926 or holly.taylor@zirmed.com for more information			

