



Strategic
Health
Information
Exchange
Collaborative

Health Information Exchange Organization impact



2019 SHIEC Survey Results



David C. Kendrick, MD, MPH
CEO, MyHealth Access Network
Board, Strategic HIE Collaborative
Board Chair, National Committee for Quality Assurance



Unique features of Health Information Exchange **Organizations**

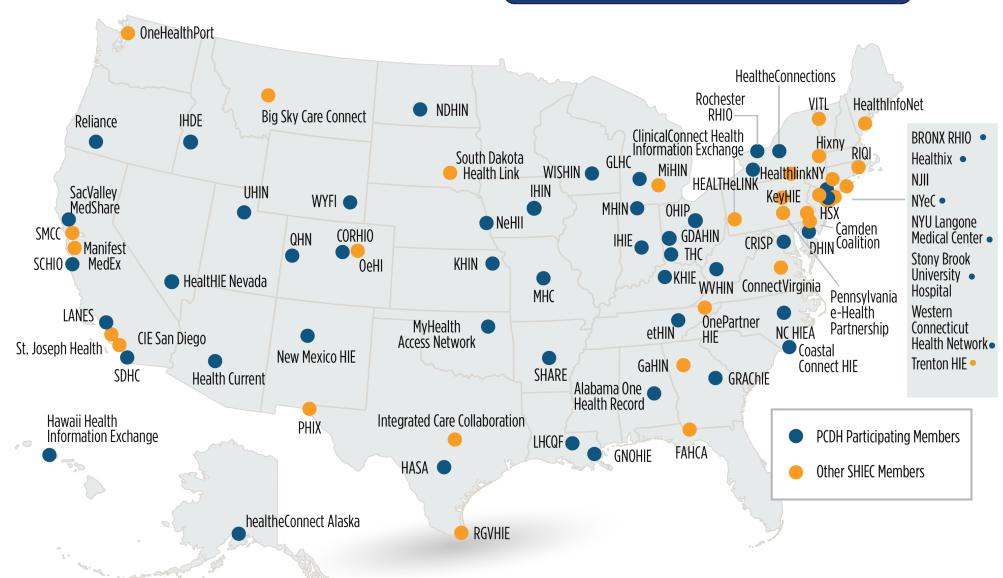
- Centralized data models enable:
 - Near-real time data flow, pushed when and where needed
 - Identity resolution using master person indices
 - Code normalization and data quality improvement
- Local/regional governance enables:
 - Use cases tailored to community preferences and trust
 - Policies that account for local and state privacy laws
- Broad multi-stakeholder participation enables interoperability and data exchange with unique and critical partners such as:
 - Social service agencies
 - Correctional healthcare

SHIEC Annual Survey

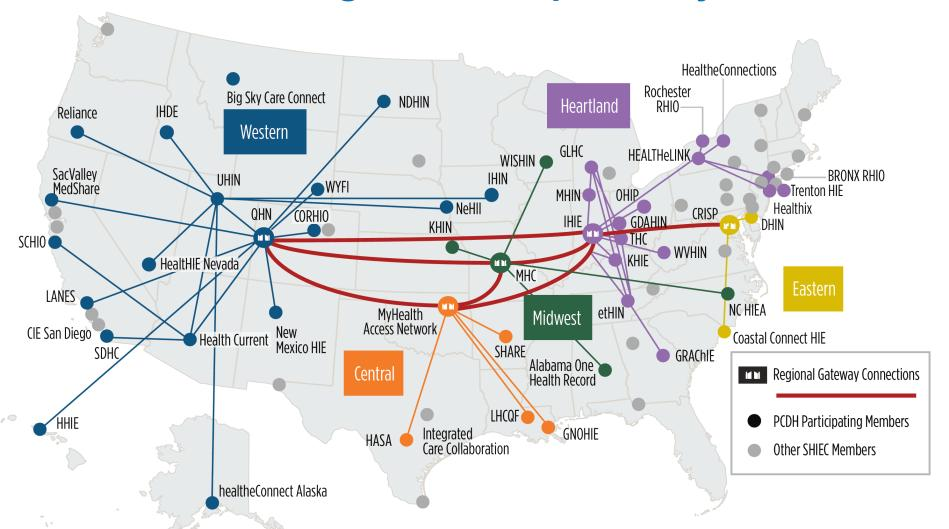
- SHIEC is an association of Community HIE Organizations
 - 77 Full and Associate Members
 - >100 Strategic Business and Technical members
- 2019: Annual Member Survey
 - 81% Response Rate
 - Topics include governance, policy, business models, technology, data exchanged, participation in nationwide interoperability models

HIE's now span the nation

326M Lives ~99% of the US Population

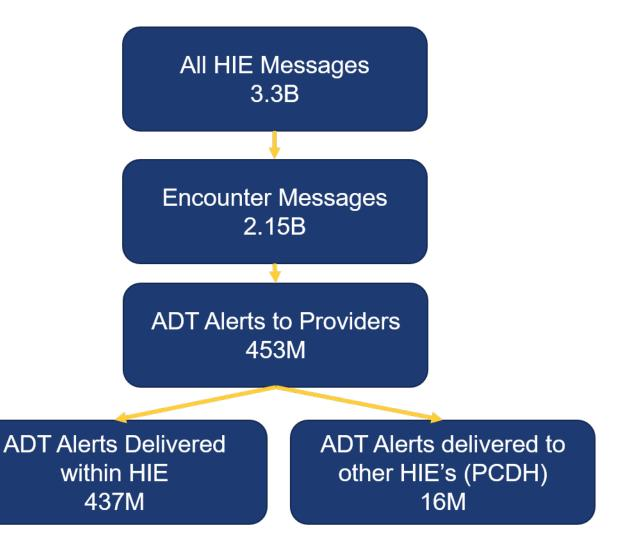


Patient Centered Data Home™ answers need for nationwide alerting and interoperability



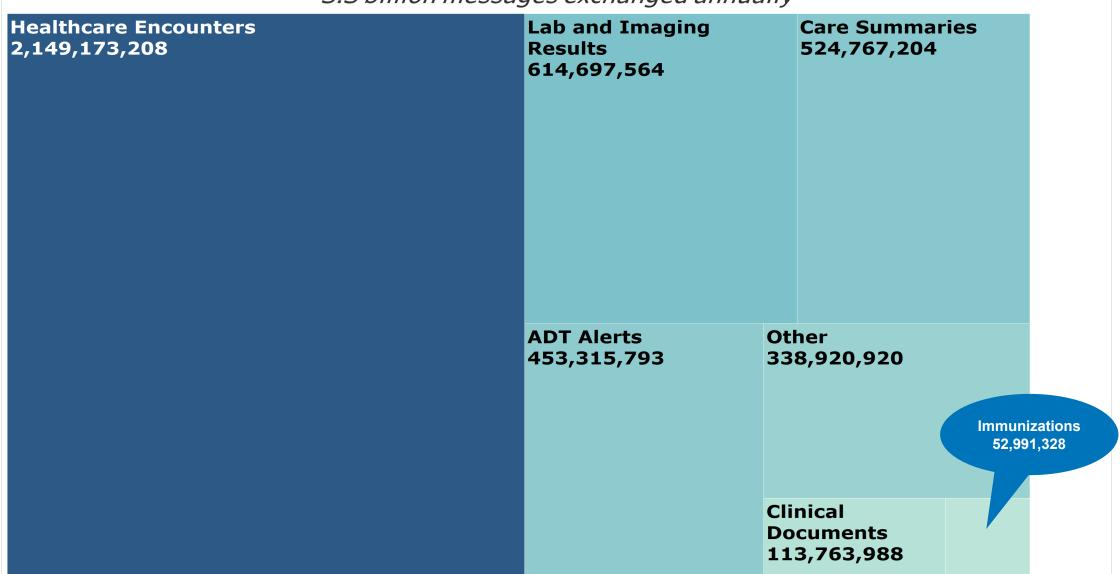
>16M Alerts and messages **PUSHED** between HIEs annually

Nationwide Alerting through HIE's



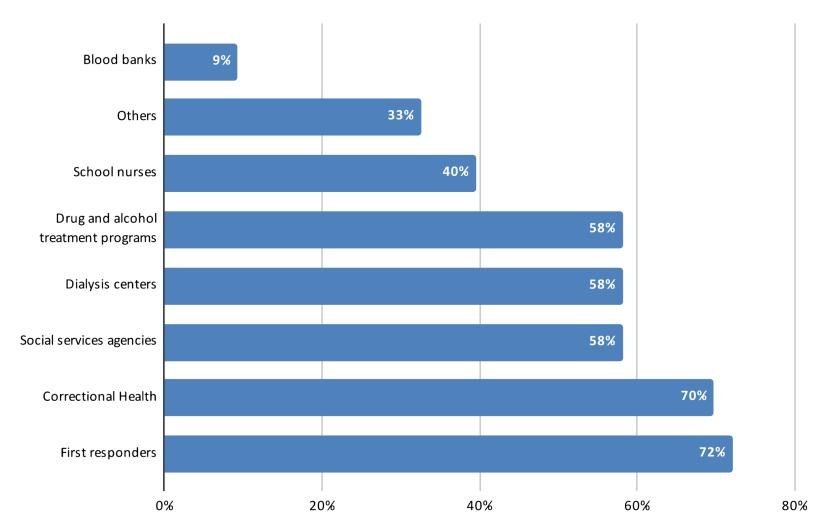
Annual Data Volumes by SHIEC Health Information Exchanges

3.3 billion messages exchanged annually



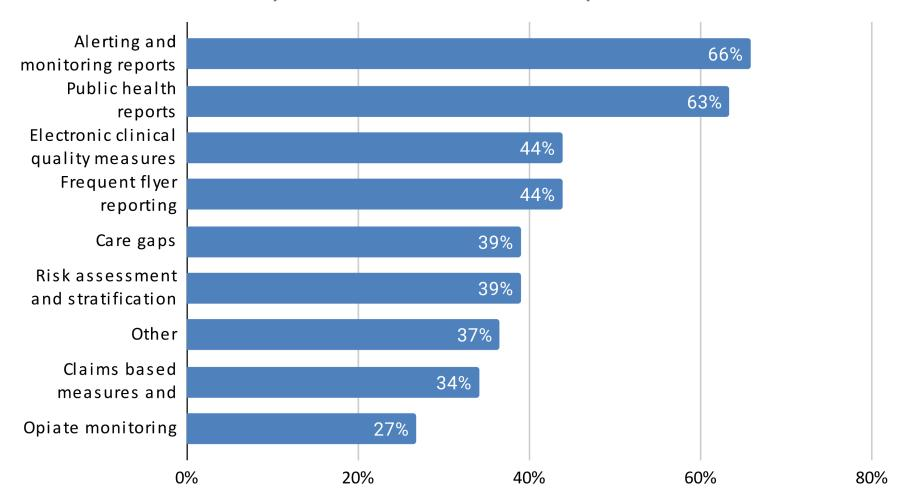
HIE's connect whole communities and unique partners

Community Partnerships unique to HIE's



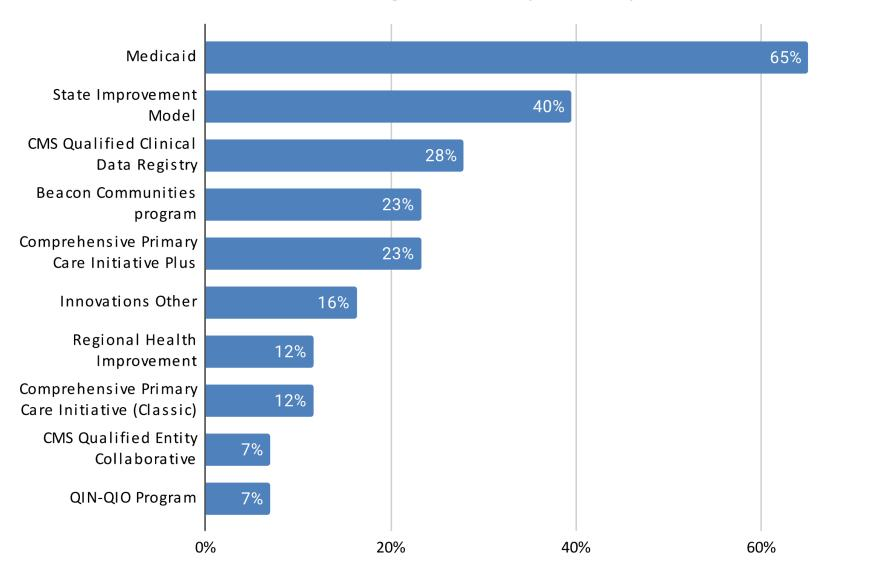
Beyond data exchange: Advanced Analytics Services provided by HIEs

Analytics Services Provided by HIE's



HIE's support national Innovation Initiatives

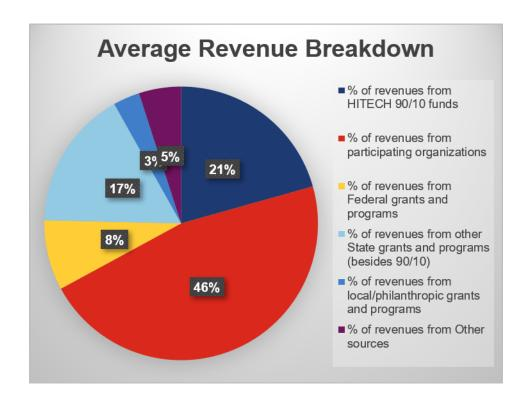
Federal Program Participation by HIE's

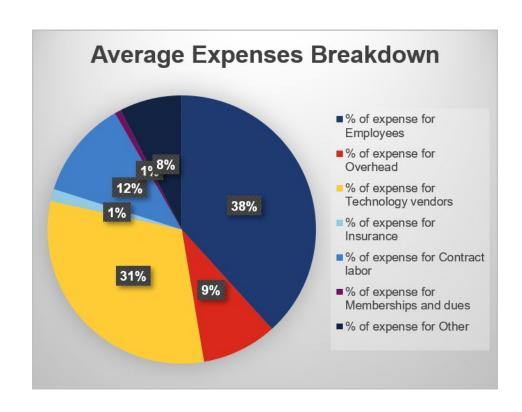


80%

HIE Funding and Sustainability

Financials	Mean	Median	Max	Min		% of SHIEC HIE's
2018 Annual Revenues	\$6,974,581	\$5,044,987	\$38,000,000	\$531,083	\$292,932,403	56%
2018 Annual Expenses	\$7,036,884	\$4,834,162	\$32,000,000	\$300,000	\$253,327,830	49%





Conclusions

- HIEs have grown to span the nation and serve nearly all Americans
- The Patient Centered Data Home™, the only nationwide network to proactively push data, continues to grow rapidly
- HIEs connect an expanding scope of health and social organizations
- HIEs move more data than any other nationwide interoperability network
- HIEs are a cost-effective component of critical national infrastructure



Contact SHIEC

Kelly Thompson, CEO
www.StrategicHIE.com
Info@StrategicHIE.com
1-877-MY-SHIEC



- Health IT Feedback Form:
 https://www.healthit.gov/form/
 healthit-feedback-form
- **Twitter:** @onc_healthIT
- LinkedIn: Search "Office of the National Coordinator for Health Information Technology"



Subscribe to our weekly eblast at healthit.gov for the latest updates!

