

# Screening and possible case identification in clinical care

2014 Ebola Response in the U.S. Cerner Corporation – EHR Ebola Response

ONC - A logic model and vocabulary for Initial Triage and Screening EHR and Infectious Disease Workflows

January 13, 2015



#### **Areas of Discussion**



- Knowledge Representation A brief overview
- Cerner Corporation Bryan Clark
  - Role of the EHR in Ebola Response
  - EHR Ebola Response Workflow
  - Partnering to Provide EHR Content to Health Facilities
  - Lessons Learned and Thoughts for the Future
- ONC Daniel Chaput
  - A logic model and vocabulary for Initial Triage and Screening EHR and Infectious Disease Workflows

### Knowledge representation framework (Boxwala, 2011)

#### **Narrative**

- Narrative text
  - Easy to communicate

#### Semi-Structured

- Organized text
  - Eliminates ambiguity, defines terms

#### Structured

- Coded and interpretable by computer
  - Sharable, reusable

#### Executable

 Coded and interpretable by Clinical Decision Support

J Am Med Inform Assoc. 2011 Dec;18 Suppl 1:i132-9. doi: 10.1136/amiajnl-2011-000334. Epub 2011 Nov 3.



# Role of the EHR in Ebola Response

- The EHR should not replace human intervention when dealing with infectious disease but instead be utilized as a tool to support clinical decision making by focusing on the following "rights":
  - Ask the *right* question(s)
  - Provide the *right* information
  - Notify the *right* people at the *right* time

# EHR Ebola Response Workflow – Ask the *right* questions

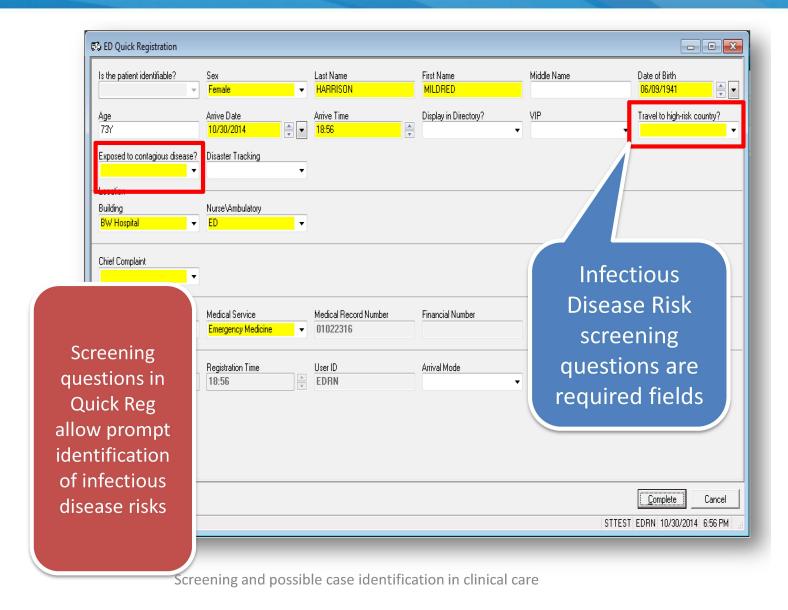
- Screening questions for travel, exposure, and symptoms are the initial questions asked as a part of screening prior to other assessment in a separate quick format that identifies the need to isolate the patient as early as possible in this process.
- Responses of "yes" to either of these requires the user to also determine which type of isolation the patient potentially needs upon signing this form
- A more comprehensive grid of infectious disease risk factors/symptoms is available in the triage assessment in order to codify responses that may later need to be studied for prevalence of communicable diseases. It also includes symptoms for diseases other than Ebola/MERS

# SM

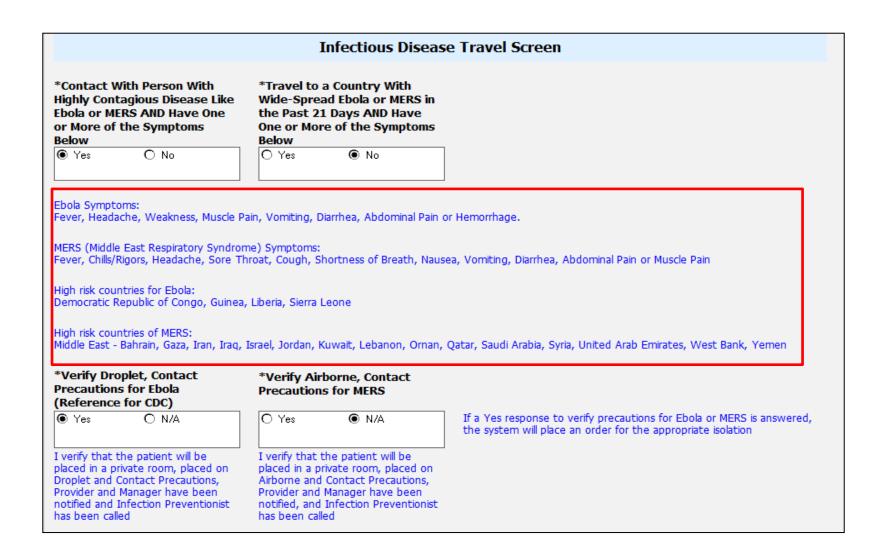
# EHR Workflow – Ask the *right* questions

- Symptoms for Ebola/MERS specified by CDC
- Including a link to the CDC website to direct the user to the latest guidelines as they evolve for the home page for Ebola and MERS
- Reference text displays donning and doffing instructions for PPE per CDC guidelines

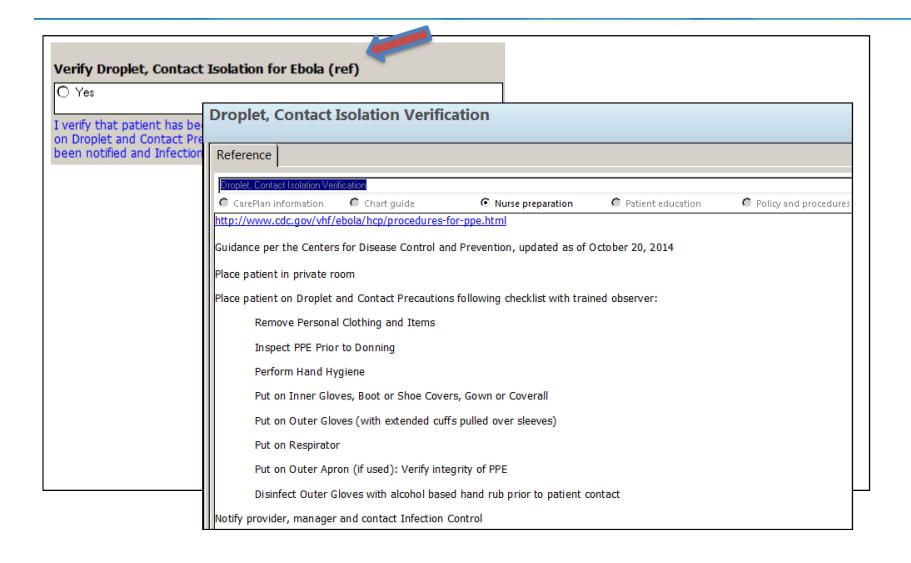




# EHR Workflow – Provide the *right* information



# EHR Workflow – Provide the *right* information - 2



# EHR Workflow - Notify the *right* people at the *right* time

#### **Ebola Isolation Alert** A "Yes" to either question Contact With Person With Travel to a Country With Highly Contagious Disease Wide-Spread Ebola or MERS in the like Ebola or MERS AND Have Past 21 Days AND Have One or Any of the Symptoms Below More of the Symptoms Below Yes

O No

AND a "Yes" to

this

question

Places order for Droplet and **Contact Isolation Precautions** 

Places order for Consult to Infection **Control Practitioner** 

> Notifies user of Isolation Precautions and Ebola Risk

Pages physician and sends notification to message center

Suggests ED Infectious Risk plan of care

Verify droplet, contact precautions for Ebola (reference for CDC)

O No

Yes

O Yes

I verify that patient will be placed in a private room, placed on Droplet and Contact Precautions, Provider and Manager have been notified and Infection Preventionist has been

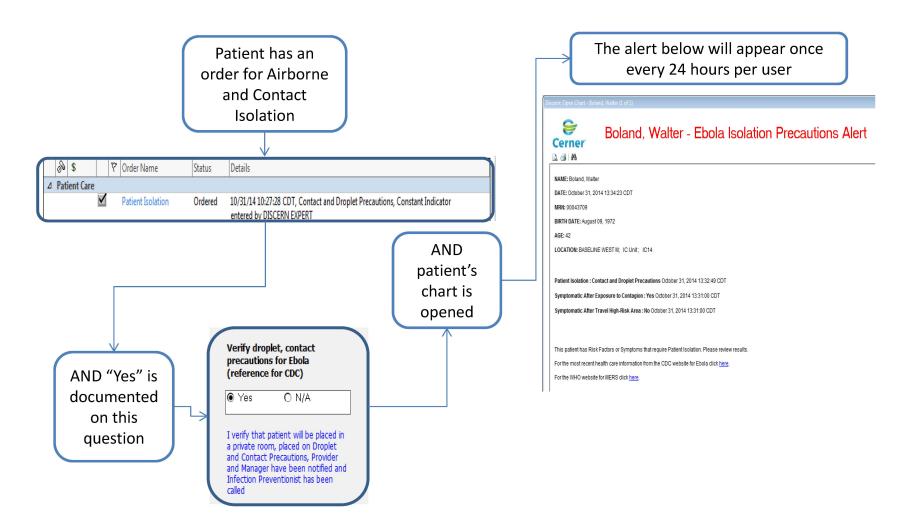
O N/A

**Triggers** 

rule that:

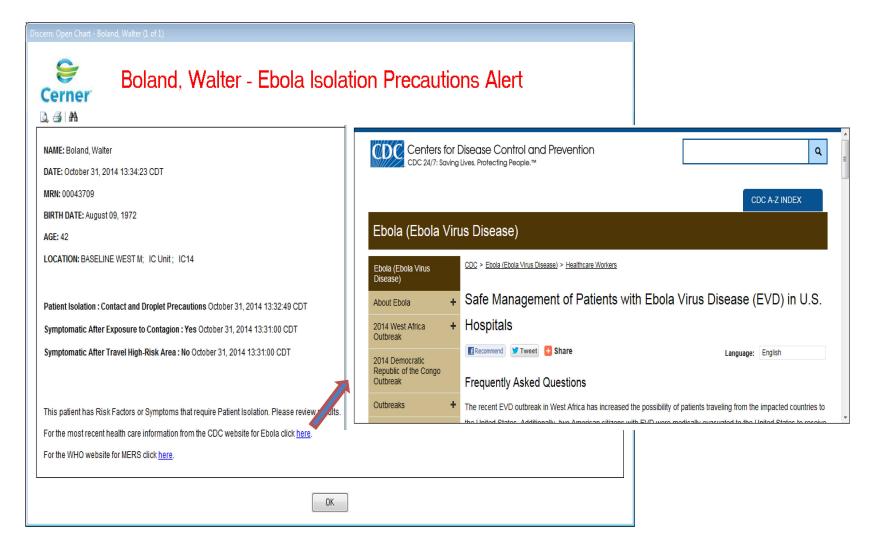
# EHR Workflow - Notify the *right* people at the *right* time

#### **EHR Open Chart Alert**



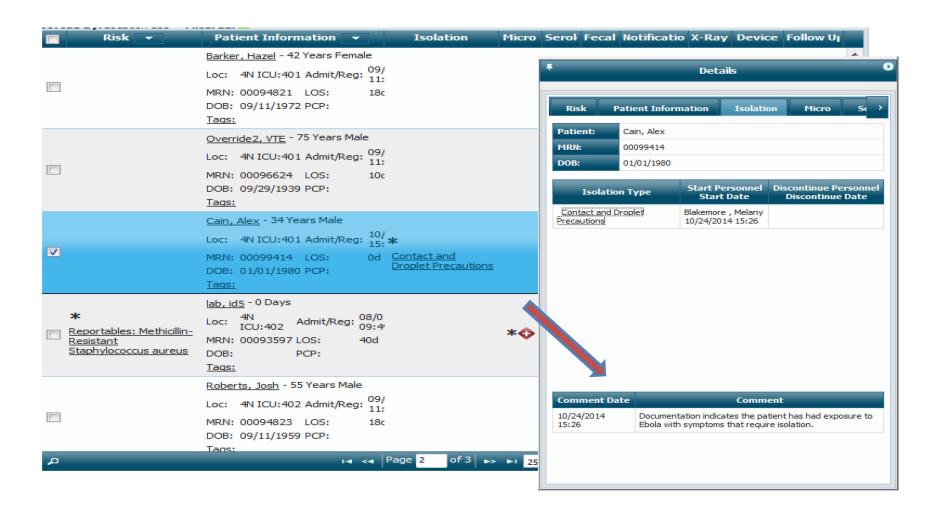
# EHR Workflow – Notify the *right* people at the *right* time

#### **CDC/WHO Links to Latest Disease Information**



## EHR Workflow – Notify the *right* people at the *right* time

#### **Notification to Infection Control Practitioner (ICP) within EHR**



# Partnering to provide EHR content to health facilities

- Cerner responded to the heightened Ebola alert by assisting our clients in using capabilities inherent in the EHR to take active measures to mitigate this risk.
- Response measures included:
  - Sending a priority review Flash containing specific recommendations for all clients to configure their system to ensure that disease-specific documentation is collected as early as possible, as well as instructions for activating decision support alerts for potential infectious disease that are broadly communicated across venues of care.
  - Implementing Ebola Response content into all Cerner managed client environments.
  - Reviewing existing EHR capabilities for ability to meet current CDC guidelines for infectious disease screening. Updates to design were made accordingly (i.e. specific countries within Africa, etc.)
- Cerner collaborated with trusted partners such as Emory Healthcare and the Cerner Emergency Medicine Special Interest Group to develop appropriate content. We also shared Ebola response thoughts and strategies with other EMR vendors via the CommonWell Health Alliance.

# Lessons Learned and Thoughts for the Future

- Given the dynamic nature of the Ebola response literature, it was difficult to keep EHR
  content updated with the latest CDC recommendations. It is recommended that all content
  releases from the CDC should contain clear and concise version numbers and release dates to
  better assist healthcare workers and EHR providers.
- In the future, the CDC and EHR vendors should work to identify technology such as SMART on FHIR to streamline and deploy a standards-based "surveillance app" that could be plugged in to any compliant EHR.
  - The EHR vendors gain from this approach since they don't have to continuously update their local decision rules to keep up with rapidly evolving situations.
  - The CDC benefits in that it would get near-real-time information about presentations of potentially dangerous patients.
- It is vital that patient data from confirmed Ebola cases be shared across the continuum of care so health professionals in the community are aware of a risk as soon as the patient enters their facility. This can be done by standardizing and contributing infection risk data to regional HIEs, state repositories, and groups like the CommonWell Health Alliance.





- Objective
  - To begin definition of a simple, minimal set of knowledge artifacts to communicate requirements for decisions to EHR implementers and developers.

## The Idea



- Produce knowledge artifacts that describe the process flow, decisions, and reference standard recommended value sets
- Move towards shared resources that enable easier, faster, effective implementation of guidelines, rules, ad decisions
- Improve clarity of clinical recommendations and consistency of implementation

# Framing the idea



- Our test scenario utilizes "Identify, Isolate, Inform: Emergency Department Evaluation and Management of Patients with Possible Ebola Virus Disease" dated November 5, 2014.
- The documents used in today's presentation are for discussion only and are not intended for use in developing software, or as clinical guidelines.

## Questions asked



- Would this type of documentation have made it easier for you (EHR implementers and developers) to implement guidelines such as these?
- Would this type of documentation reduce the amount of time necessary to adapt to new or changed guidance?
- Would this type of documentation improve the consistency of implementations across your customer sites (ED, ambulatory, etc.)

# Sample document set



- Primary documents: A process flow and companion narrative
- Reduce a guideline to processes and decisions.
- Processes: May be manual, implemented in the EHR, or a combination of both. Expected that implementation would vary based on EHR, workflow, etc.
- Decisions: Logic only. No variation. No room for interpretation. Development of a test case should be straightforward.



# **AN EXAMPLE**

### Our source document



## Identify, Isolate, Inform: Emergency Department Evaluation and Management of Patients with Possible Ebola Virus Disease



Identify exposure history:
 Has patient lived in or traveled to a country with widespread Ebola transmission or had contact with an individual with confirmed Ebola Virus Disease within the previous 21 days?

NO

Continue with usual triage and assessment

YES

Identify signs and symptoms: Fever (subjective or >100.4°F or 38.0°C) or Ebola-compatible symptoms: headache, weakness, muscle pain, vomiting, diarrhea, abdominal pain, or hemorrhage

NO

- A. Continue with usual triage and assessment
- B. Notify relevant health department
- C. Monitor for fever and symptoms for 21 days after last exposure in consultation with the relevant health department

YES

Isolate and determine personal protective equipment (PPE) needed

Place patient in private room or separates adosed area with policy bathreomic rowared, the doing call care commode. Only essential personnel with designated roles should evaluate patient and provide care to

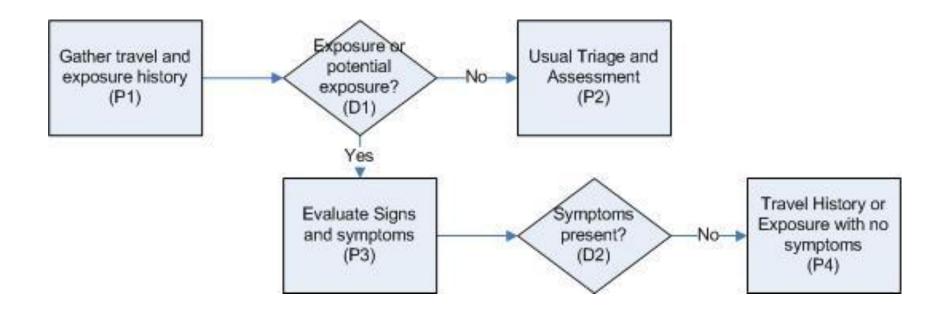
4

Inform

 A. IMMEDIATELY notify the hospital infection control program and

# Process flow (example)







# Detail Description - Process 1

Process or decision	Notes	Value Sets
(P1) Gather travel and exposure history.	Gather and document information from the patient on travel and exposure history.	Countries with Widespread Transmission: Value Set: PHVS_CountriesWidespreadTransmission_EVD Value Set Name: Countries Widespread Transmission (EVD) OID: 2.16.840.1.114222.4.11.7248 Code System: PH_PHINVS_CDC Codes (ISO 3166-1 Code System): GIN: Guinea LBR: Liberia SLE: Sierra Leone  Ebola Virus Infection risk (i.e., patient exposure) can be defined using the value set: PHVS_ExposureRisk_EVD Name: Exposure Risk (EVD) OID: 2.16.840.1.114222.4.11.7249 CDC PHIN-VADS Concept Code Code System: PH_PHINVS_CDC OID: 2.16.840.1.114222.4.5.274 7 codes: EVD 1-7 The level of the question, however, will not provide sufficient information to code exposure to an Ebola patient

symptoms: headache, weakness, muscle pain, vomiting, diarrhea, abdominal pain, or hemorrhage

C. Monitor for fever and symptoms for 21 days after last exposure in consultation with the relevant health department



YES

Isolate and determine personal protective equipment (PPE) needed

Place patient in private room or separate enclosed area with private bathroom or covered, bedside commode. Only essential personnel with designated roles should evaluate patient and provide care to minimize transmission risk. The use of PPE should be determined based on the patient's clinical status:

Is the patient exhibiting obvious bleeding, vomiting , copious diarrhea or a clinical condition
that warrants invasive or aerosol-generating procedures (e.g., intubation, suctioning, active
resuscitation)?



#### 4 Inform

 A. IMMEDIATELY notify the hospital infection control program and other appropriate staff

YES

 B. IMMEDIATELY report to the health department

N0

For dinically stable patients, healthcare worker should at a minimum wear:

- A. Face shield & surgical face mask
- B. Impermeable gown
- C. 2 pairs of gloves
- If patient's condition changes, reevaluate PPE

YES

- A. Use PPE designated for the care of hospitalized patients http://www.cdc.gov/vhf/ebola/hcp/procedures-for-ppe.html
- B. If the patient requires active resuscitation, this should be done in a pre-designated area using pre-designated equipment.



#### Further evaluation and management

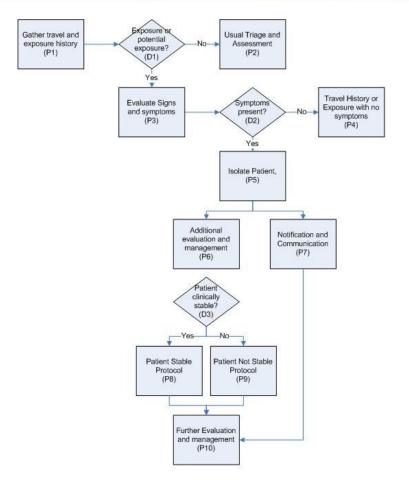
- A. Complete history and physical examination; decision to test for Ebola should be made in consultation with relevant health department
- B. Perform routine interventions (e.g. placement of peripheral IV, phlebotomy for diagnosis) as indicated by dinical status
- Evaluate patient with dedicated equipment (e.g. stethoscope)



U.S. Department of Health and Hussen Services Centers for Disease Centrel and Prevention

# Full flow – Semi-structured (+ narrative)





Ebola Triag	e Schematic – Process	ses and Decisions
	11/13/2014	Example: for discussion only

#### Conclusions



#### Yes

- this type of documentation have made it easier for EHR implementers and developers to implement guidelines such as these
- this type of documentation would reduce the amount of time necessary to adapt to new or changed guidance
- this type of documentation would improve the consistency of implementations across customer sites (ED, ambulatory, etc.)

# **Ongoing Need**



 Identify other ways that semi-structured and structured knowledge can be shared with EHR vendors, expanding on types of diseases and increased use of automation